Teaching Efficiency of Italian Universities: A Conditional Frontier Analysis



Camilla Mastromarco, Pierluigi Toma, and Cinzia Daraio

Abstract The aim of this chapter is to provide a comparative analysis of the performance of teaching at Italian university by evaluating the efficiency of heterogeneous faculty courses at the national level. For this purpose, we use advanced and robust nonparametric tools recently developed in nonparametric efficiency frontier literature. This performance assessment does not rely on hypotheses about the relationship between inputs and outputs and allows us to account for the heterogeneity of the analyzed courses. The overall analysis carried out at the national level for Italy extends the traditional and limited one-dimensional indicators available through SUA-CdS data and ad hoc surveys on graduates conducted by ANVUR (National Agency for the Evaluation of Universities and Research Institutes) and MIUR (Ministry of Education, University and Research). The estimated efficiency scores are used to analyze current trends and changes in the teaching activities of Italian universities.

Keywords Conditional efficiency methodology \cdot Teaching efficiency \cdot Italian university system \cdot Heterogeneity

C. Mastromarco (🖂)

Department of Economics, Statistics and Finance – Arcavacata, University of Calabria, Rende, Italy

e-mail: camilla.mastromarco@unical.it

P. Toma

Department of Economics, Management and Quantitative Methods Ecotekne, University of Salento, Lecce, Italy e-mail: pierluigi.toma@unisalento.it

C. Daraio Department of Computer, Control and Management Engineering "A. Ruberti,", Sapienza University of Rome, Rome, Italy e-mail: cinzia.daraio@uniroma1.it

Supplementary Information The online version contains supplementary material available at [https://doi.org/10.1007/978-3-031-07438-7_11].

1 Introduction

Economic theory models public entities' behavior using paradigms typical of the economic sciences. However, empirical econometric or operational research is needed to obtain comparative evaluations and effective policy implications (Daraio, 2018; Johnes, 2006, 2015; Johnson & Ruggiero, 2014; Ruggiero, 1996). In the case of universities, the quantity, quality, and mix of services produced are largely due to autonomous decisions, influenced by preferences of the different categories of stakeholders (Klumpp, 2015; Nigsch & Schenker-Wicki, 2015). Universities in the current period of crisis are at a crossroads. Evaluation, rankings, and governance are at the core of recent policy agendas, because it is crucial to invest in science and education to fully implement revitalizing strategy in terms of innovation and growth (Daraio et al., 2019).

Universities can be seen as "loosely coupled systems" characterized by autonomous decision-making processes with respect to the quality, quantity, and mix of products and services provided (Bonaccorsi & Daraio, 2007a, 2007b, 2007c). Italian universities, as all other universities over the world, are involved in a series of institutional activities, namely teaching, research, and the diffusion of knowledge in society (called "Third Mission"). An important limitation of available Italian university rankings relies on an inadequate consideration of the role of teaching, one of the fundamental pillars of academic activity, causing information bias regarding the performance of individual universities and the academic system as a whole.

This chapter investigates the performance of university teaching by evaluating the efficiency of different faculty courses. The aim is to propose a new measure of university efficiency, where the unit of evaluation is not the university but the course of study. The aim is to highlight the diversity and autonomy of individual universities in relation to teaching organization, providing an empirical measure, based on comparable available data, of the results obtained in terms of the efficiency of the various courses of study.

A preliminary analysis was carried out on the University of Salento data, and the results are reported in Mastromarco et al. (2019). We extend the analysis at the national level, including all courses of all Italian universities. For this purpose, we use advanced and robust nonparametric tools recently developed in nonparametric efficiency frontier literature (Bădin et al., 2010, 2012, 2019; Daraio et al., 2018; Daraio & Simar, 2005, 2007a, 2007b).

The novelty in the performance assessment of university teaching activities consists in an extension of traditional and limited indicators, extracting information available through the SUA-CdS data sheet and ad hoc surveys on graduates conducted by ANVUR (National Agency for the Evaluation of Universities and Research Institutes) and MIUR (Ministry of Education, University and Research), in order to improve the quality of teaching monitoring and promote its dissemination through the different universities.

The chapter is organized as follows. In the next section, we summarize the relevant literature. Section 3 outlines the methodology. Section 4 describes the data and the empirical strategy. Section 5 illustrates the results, and Sect. 6 concludes the chapter. Finally, the Appendix reports additional details on the methodology.

2 Brief Literature Review

Although the role of universities in the knowledge society is increasingly relevant, there is a lack of systematic quantitative evidence at the micro level and, in particular, at the level of individual faculty courses. Bonaccorsi and Daraio (2007a, 2007b, 2007c) examined original data from universities in six European countries, including Italy, by applying for the first time new generations of nonparametric efficiency measures on a large scale and providing micro-based evidence on the evolution of the strategic profile of universities in terms of scientific research, contract research, education, and the Third Mission. In another study, Agasisti and Johnes (2010) evaluated the efficiency of Italian universities, demonstrating that there is a close relationship between the size and efficiency of universities; moreover, in their work, they highlighted that the growth in the size of universities reduces the overall efficiency of scientific research in the same. Even earlier, more specific analysis on the efficiency of teaching by Italian universities includes: Ferrari and Laureti (2005), Laureti (2008) and Laureti et al. (2014). A rich survey on the efficiency of universities can be found in Worthington (2001); while De Witte and López-Torres (2017) is the most recent and comprehensive survey available in the field.

The main critical points that emerge from the empirical literature relating to the evaluation and rankings of universities can be summarized as follows: (i) onedimensionality; (ii) lack of statistical robustness; (iii) dependence on the size of the university and on its subject mix; (iv) lack of consideration of the input-output structure. See Daraio et al. (2015a, 2015b) and Daraio and Bonaccorsi (2017) for a deeper description of the literature on rankings and empirical investigations. In addition to these critical aspects, university education is subject to rapid changes, due to continuous reforms, which make the evaluation process particularly complicated. In Italy (see, e.g., Agasisti & Dal Bianco, 2009), thanks to law n.270/2004, which reformed the university system, the differentiation between three-year bachelor courses and master's degree courses has grown considerably, gradually allowing for the adoption of different teaching practices depending on the level of university education. This aspect has not yet been adequately assessed and monitored, even though it concerns one of the main activities of universities, which involves almost two million students every year, and which represents the first source of funding for universities (both public and private) and therefore the main area of competition.

The difficulty in applying efficiency methodologies at the level of individual degree courses consists mainly in finding the data: in fact, as reported in the comprehensive analysis of the literature proposed by De Witte and López-Torres

(2017), only two papers, Cooper and Cohn (1997) and De Witte and Rogge (2011), carried out a study of the single degree courses, and neither used the methodology applied here, which allows for taking into account the temporal dimension, and therefore the adjustments dynamic, following the work of Mastromarco and Simar (2015).

In this chapter, we aim to develop new models for estimating the efficiency of Italian faculty courses exploiting the new information contents that can be processed from the SUA-CdS forms, useful for identifying the most efficient teaching practices for better monitoring the performance of teaching, comparatively, among Italian universities.

The indicators identified for the analysis of efficiency are detailed in Sect. 4, and relate to basic institutional information, geographic information, training activities conducted, personnel (including gender), and size.

3 Methodology

Our econometric approach is based on recent developments of Data Envelopment Analysis (DEA), which originated from the seminal papers of Farrell (1957) and Charnes, Cooper, and Rhodes (1978). DEA uses linear programming to compare and benchmark a sample of observed units—in our study, faculty courses against the efficient production frontier, which consists of combinations of observed production possibilities. DEA relies on a minimum set of hypotheses that are: i) free disposability (that is, the possibility to destroy goods without costs) and ii) convexity.

The main advantage of the approach is its multidimensionality; i.e., multi-input multi-output performance evaluation, without any assumption on the functional relationship between inputs and outputs. DEA is nonparametric because it does not make assumptions about the distribution of inefficiencies or the functional form of the production function. On the contrary, it uses the input and output data themselves to estimate the production possibility frontier. This nonparametric approach does not require assumptions about the behavior of the analyzed units, such as cost minimization or profit maximization, which are not appropriate for the Higher Education context, and does not require the knowledge of input and output prices, which are often unknown in the Higher Education context (Daraio, 2018; Johnes, 2006). In this study we use advanced and robust nonparametric tools recently developed in nonparametric efficiency frontier literature called "conditional efficient frontier" models (Cazals et al., 2002; Daraio & Simar, 2005; Mastromarco & Simar, 2015) whose main ideas are outlined below. Additional methodological details are reported in the Appendix.

The aim of this study is the analysis of the performance of teaching at Italian universities by comparing the efficiency of university faculty courses at the national level. For this purpose, we consider the university faculty courses as the relevant unit of analysis, whose efficiency in producing knowledge can be evaluated by applying a conditional efficiency approach. In an efficiency analysis, performances are measured with respect to the best-practice frontier (or efficient frontier) constructed by comparing the outputs achieved, given the inputs possessed, of the units analyzed. In a conditional efficiency analysis, conditioning or environmental factors are included in the measurement of performance. These factors are neither inputs nor outputs of the production process but may influence the performance of the units analyzed (see, e.g., Daraio & Simar, 2007a).

Let the production process of teaching activities in university faculty courses be characterized by one *input* $X \in R_+$ (number of teachers weighted by teaching hours), and two *outputs* $Y \in R_+^2$, (the percentage of graduated students within the legal duration of the degree course and the percentage of graduates satisfied with their faculty course).

The objective is to evaluate the efficiency with which the inputs (number of teachers compared to the number of students, weighted by the hours of teaching) of the different study programs determines the outputs (percentage of graduates within the legal duration of the degree course and percentage of students satisfied with the course of study). This model considers the quality of teaching as given and not observable, and instead analyzes the teachers/students ratio in relation to the completion of the course of study on time and student-satisfaction rate. It would also be important to take into account the quality of teaching, but data limitation does not allow us to control for quality. However, our conditional approach enables us to include other factors, which are neither inputs nor outputs, which may affect and limit the units under analysis in terms of reaching the efficient output levels. We assume that there are some external variables $Z \in R^d_+$ that may influence the performance of the faculty courses. We consider the size of the different faculty courses, which may capture the heterogeneity among them. To avoid distortion, due to time delays or time adjustments, in the evaluation of the performance of different faculty courses, we take into account temporal dynamics.

Being nonparametric, the conditional efficiency models suffer from the so-called curse of dimensionality, which means the need to use parsimonious models in terms of input and output numbers to avoid inaccurate estimates of efficiency scores.

To overcome the curse of dimensionality, then, we limit the dimension of our model and consider only one input (weighted teacher-to-students ratio), two outputs (% of graduates within regular duration and student-satisfaction rate), and two environmental variables (size and time).

4 Data and Empirical Strategy

Data come from SUA-CdS forms and ad hoc surveys on graduates conducted by ANVUR and MIUR and refer to the period 2013–2017.

The analysis was conducted at the level of a single university course of study, using annual data from 2013 to 2017. The entire dataset was divided into three-year degree courses and master's degree courses in order to make the analysis

more homogeneous. We have accounted for the heterogeneity among disciplines by carrying out the analysis distinguishing among subject areas, considering sciences, health sciences, social sciences, and humanities. This approach makes the empirical analysis more homogenous and allows us to consider the peculiarities of the courses in different subject areas, as with, for example, the infrastructure and the size in health science and science degree courses.

Unique-cycle degree courses (like law and veterinary) were annexed to the datasets related to master's degree courses. In this way, we obtained eight datasets and, therefore, eight analyses: the three-year degree courses were divided into the four subject areas, as were the master's degree courses. The summary statistics and the results of the analysis are therefore being presented for each subject area.

All degree courses with a temporal dimension fewer than three years were eliminated from the dataset. This threshold was chosen in accordance with the period needed to conclude one study cycle that is a three-year period. The same threshold is useful in order to improve the homogeneity of the analysis and to be able to consider the temporal trend of the efficiency of different degree courses. After cleaning the data, we obtained 1907 BA courses and 2138 master's courses.

Table 1 shows the distribution of the degree courses and master's courses by disciplinary area. We note that in Italy there is a prevalence of courses in the scientific field as scientific courses represent 41% and 45% of the overall degree courses and overall master's courses, respectively.

The purpose of this study is to analyze the performance, in terms of efficiency, of the various university courses. We chose the following outputs:

- (i) The "percentage of graduates within the legal duration of the degree course" (iC02)
- (ii) The "percentage of graduates overall satisfied with the study course" (iC25).

The chosen input is the "number of teachers over the number of students (weighted by teaching hours)," which is the inverse of the ANVUR iC27 indicator. As an external factor, we use "size"; that is, the number of enrolled students of the considered study courses.

See Table 2 for some descriptive statistics on the input, outputs, and external factor "size" by degree and master's courses and by discipline. It can be seen that the areas with the highest number of students are those related to Science and

Disciplinary field	n. of three-year degrees	n. of three-year degrees (%)	n. of master's degrees	n. of master's degrees (%)
Science	778	40.80	965	45.14
Health Science	457	23.96	237	11.09
Social Science	410	21.50	596	27.88
Humanities	262	13.74	340	15.90
Total	1907	100	2138	100

Table 1 Number of analyzed courses by subject area

Note:: "Bold letter" indicates female gender predominance

Туре	Disciplinary Area	Indicator	Size	iC02	iC25	iC27
Three-year degrees	Science	Average	13,014.88	0.44	0.90	0.05
		Std. dev.	10,202.50	0.20	0.08	0.04
	Health Science	Average	7053.33	0.66	0.86	0.23
		Std. dev.	4975.51	0.18	0.13	0.25
	Social Science	Average	11,853.33	0.50	0.89	0.03
		Std. dev.	8018.43	0.22	0.06	0.02
	Humanities	Average	7225.37	0.49	0.87	0.03
		Std. dev.	5209.80	0.18	0.08	0.02
Master's degrees	Science	Average	13,443.39	0.55	0.90	0.13
		Std. dev.	10,305.51	0.25	0.09	0.10
	Health Science	Average	6866.85	0.64	0.85	0.08
		Std. dev.	5022.54	0.25	0.14	0.06
	Social Science	Average	12,961.06	0.64	0.90	0.06
		Std. dev.	8241.70	0.21	0.08	0.05
	Humanities	Average	7588.54	0.52	0.89	0.09
		Std. dev.	5209.83	0.22	0.09	0.10

Table 2 Summary statistics on input, outputs, and size

Note:: "Bold letter" indicates female gender predominance

Social Science. The average of "percentage of graduates within the legal duration of the degree course" (iC02) is quite similar between the different disciplines, while the average of "percentage of graduates overall satisfied with the course of study" (iC25) varies greatly depending on the subject area. The input "number of teachers over the number of students (weighted by teaching hours)" (the inverse of the iC27) has a lot of heterogeneity between the different groups of degrees.

The objective is to evaluate the efficiency with which the input (number of teachers compared to the number of students, weighted by the hours of teaching) of the different study programs determines the outputs (percentage of graduates within the legal duration of the degree course and percentage of students satisfied with the course of study). Regarding the choice of the input variable, we need to make some considerations. The Italian education system does not report costs and human resources at the level of a single university course of study. In general, the data are aggregated at the level of departments (or faculties). The input indicator we chose, then, is the only one available at the study-course level. Nevertheless, we think it may adequately proxy the concept of teaching resource at the study-course level.

The data are from a dashboard of indicators that each university uses for its own evaluation and self-assessment. These indicators are the first and only source of data available at the level of individual university courses. The originality of the work consists in the comparative efficiency analysis conducted at the level of the single course of study, carried out for the first time in the education literature considering all the courses at the national level. As described in Sect. 3, the methodology applied in this work is conditional efficiency. It allowed us to obtain the conditional efficiency on some environmental (or contextual) factors that may influence the production process. We conditioned on size, as the number of enrolled students in the subject area of the study course. In particular, we analyzed whether and how the number of students influences the efficiency of the course. Size was measured by the number of students enrolled in bachelor's and master's degree courses of the specific subject area of the course analyzed. For example, the efficiency of the degree in economics at the University of Salento was conditioned by the number of students enrolled in social science degrees at the University of Salento.

Following the approach proposed by Mastromarco and Simar (2015), we carried out a time-dependent analysis, which allowed us to measure the time-dependent efficiency of university courses and to assess the effect of time on the performance by taking into account time delays and adjustment lags.

To illustrate the conditional efficiency scores calculated for each course of study, we considered (i) the geographic area of the universities and (ii) the gender composition of teachers.

We distinguished between universities in central-Northern and Southern Italy. This focus greatly strengthens the policy recommendations for a strategic sector, such as education, for the economic development of Italy, which has always suffered from serious geographic disparities.

Considering the importance of gender balance, especially in advanced studies in the STEM (Science, Technology, Engineering, and Mathematics) fields, we calculated an indicator of gender prevalence. Regarding this topic, to which policymakers have recently been paying attention, we found it difficult to find data at the level of an individual study course. To overcome this problem, our indicator was calculated for each International Standard Classification of Education (ISCED) Field of Education and Training (FOET2013) of each university as follows. If in each FOET2013, the number of female-dominated courses exceeded the number of male-dominated courses, the field was assigned the *female-oriented* discipline label. If the number of male-dominated courses exceeded the number of femaledominated courses, the FOET2013 classification of the university was assigned the male-oriented discipline label. If the number of male-dominated courses was equal to the number of female-dominated courses, the field was assigned the genderneutral discipline label. Finally, the relevant label was assigned to each degree course based on the correspondence between the Italian degree classes and the FOET2013 nomenclature.¹

¹ This correspondence is available at the Ministry of Education, University and Research website https://www.miur.gov.it/documents/20182/1287773/DD+n.+389+ALLEGATO+2.pdf/e6ec2148-843a-4d9d-b683-26b4ff45d3a2?version=1.0&t=1551954744102

5 Results

In the first step, we studied the impact of time and size on the efficient frontier of the production process of the study courses. This is done by investigating the ratios of conditional and unconditional efficiency scores for the robust full frontier calculated with $\alpha = 0.99$ (see Appendix). Subsequently, we analyze the effect of the conditioning variables (time and size) on the distribution of efficiency—that is, on the distance of the units from the efficient frontier—by inspecting the graph related to the robust partial frontier estimated in the middle of data with $\alpha = 0.5$ (see Appendix).

The second step involved obtaining the average efficiency results of the individual university degree courses. For the sake of clarity, only the results of the 20 best (on average) degree courses and 20 worst (on average) courses of study for each subject area are presented here.

The third and last part of the results focuses on the efficiency trends of the study courses, with particular attention given to the average variation of efficiency scores. Emphasizing the tendency of improvement or deterioration is an important aspect in evaluating a university course. The purpose of the efficiency analysis is not, in fact, to punish or reward educational institutions but to stimulate a process of change. Following the Mastromarco and Simar (2015) approach, we were able to evaluate in a robust way the dynamics of efficiency during the time of each course, which provides useful insights. Scatterplots are shown to visualize the relationship between improvements and efficiency starting levels. In the following we present the results, tables, and figures of the three-year degree courses. For space reasons, in the supplementary material, available on line, we report all the figures for the master's degree courses.

5.1 Effect of Size on Efficiency

We investigated the effect of size and time on the boundary of the efficient frontier, hence on the best-performing courses, in different areas. We started with science courses that represent more than 40% of our sample. Figure 1 shows the impact of size on the efficiency of three-year degree courses in science. Size (on the x-axis) is the number of enrolled students in science. On the y-axis $R_{0,}(x,y|z,t)$ ($\alpha = 0.99$, see Appendix for more details) are the ratios of the conditional to unconditional efficiency scores. An increasing (decreasing) trend of ratios identifies a positive (negative) impact of the dimension on the efficient frontier of courses in science. A flat trend shows no effect of size on the efficient frontier. Inspecting Fig. 1, we note an important effect of the size—as number of enrolled students in the subject area—on the efficient frontier. In particular, there is, first, a negative and then positive effect on the efficiency frontier (i.e., the maximum achievable output values, given the available input). This suggests a negative effect of number of students

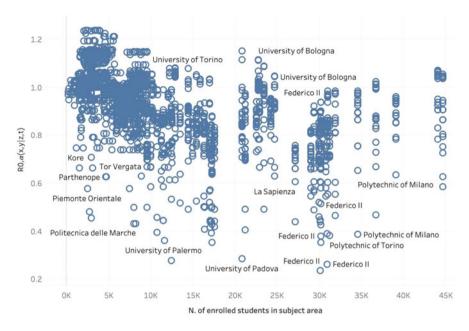


Fig. 1 Impact of size on the efficient frontier of three-year degree courses in science. Size (on the x-axis) is the number of enrolled students in science. On the y-axis $R_{0,}(x,y|z,t)$ ($\alpha = 0.99$, see Appendix for more details) are the ratios of the conditional to unconditional efficiency scores. An increasing (decreasing) trend of ratios identifies a positive (negative) impact of size on the efficient frontier of courses in science. A flat trend shows no effect of size on the efficient frontier

in small-medium universities and a positive effect of size on the most efficient courses in sciences in larger universities. This finding is explained by the fact that science courses need specialized structures as well as laboratories. Thus, only larger universities, which are able to invest in large infrastructures, may obtain good results when they increase the number of students enrolled. Indeed, the best courses in science in big universities may afford new investments to avoid congestion costs. Figure 1 also highlights some universities with the best courses in science.

The effect of the number of students enrolled in degree courses in the health sciences does not seem relevant for the most efficient courses. This result is not surprising; in fact, in order to have a degree course in health sciences, universities must collaborate with important clinical centers (e.g., hospitals), and the number of students who can access medical degrees is limited by law. In addition, the presence of some medical laboratories and other infrastructures is necessary to offer these courses. This makes the size of this area, measured as the number of students enrolled, similar for all universities with medical degree courses and, hence, not particularly influential. To save space, we do not include graphs for the other university areas, which are available upon request.

A result similar to health science is obtained for the degree courses in social sciences and humanities. In these cases, since no particular laboratories or infras-

tructure is necessary, the degree courses allow for a great deal of flexibility in the number of enrolled students. Despite this great variability of size, as can also be seen from the descriptive statistics in Table 2, there is no particular influence of the size on the efficiency of the best courses in these areas. Concerning the analysis of the possible effect of the size on the distribution of the efficiency scores of the university courses, we evaluated the trend of the ratios between the conditional and the unconditional efficiency scores using a partial frontier with alpha = 0.5, which captures the middle of the distribution of the efficiency (see Appendix). For sciences, the effect of size on the ability of degree courses below the frontier to reach full efficiency (i.e., maximum outputs value, given the available input) is similar to the previous case on the most efficient degree courses (see Fig. 1). In particular, size (i.e., the number of students enrolled in the area) has a negative impact on universities with a medium- to small-sized scientific area, while it has a positive impact on universities with a bigger scientific area. The effect of size in the health sciences does not seem relevant for the achievement of efficient output values of three-year degree courses. For social science courses (see Fig. 2), size has a slightly negative effect for medium-small universities and a positive effect for larger ones. Furthermore, for universities with a number of enrolled students higher than 20,000. a slight negative effect of size on the efficiency of university courses over time is

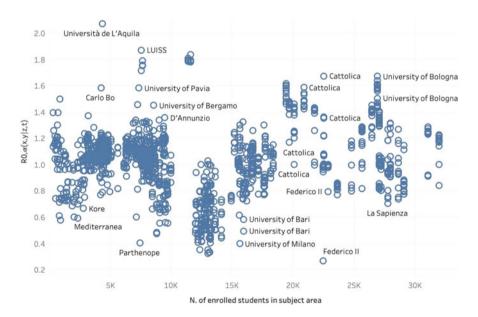


Fig. 2 Impact of size on the distribution of the efficiency of three-year degree courses in social science. Size (on the x-axis) is the number of enrolled students in social science. On the y-axis $R_0(x,y|z,t)$ ($\alpha = 0.50$, see Appendix for more details) are the ratios of the conditional to unconditional efficiency scores. An increasing (decreasing) trend of ratios identifies a positive (negative) impact of size on the distribution of the efficiency of courses in social science. A flat trend shows no effect of size on the distribution of the efficiency

observed. This finding demonstrates how excess overcrowding can cause problems and negatively affect the efficiency of the courses.

For humanities, the number of enrolled students has a negative effect on efficiency of courses in universities with a small number of students, while it has a positive effect on efficiency of courses in medium-sized universities (i.e., 6000–11,000 enrolled students). The effect is again positive for universities with over 12,000 students.

5.2 Analysis of the Efficiency Scores

We now analyze the twenty best and worst degree courses over the five years under analysis. The top panel of Table 3 shows the ranking of the 20 most efficient degree courses in science, among which 19 universities are located in the center-North and only one university in Southern Italy. This result is not surprising. It is well known that the industrial sector is a natural job outlet for science degrees. The universities in Northern Italy have more relationships with companies and industries, as they are concentrated in the North of the country. As a result, there are many job opportunities for students who may build relationships with these companies during their university studies. In this area, with strong STEM characterization, from a gender point of view, we find a female predominance in six out of the 20 best courses (highlighted in bold) and one neutral. Among the twenty least efficient degree courses (bottom of Table 3), we find 14 degree courses in Southern Italy and six in the center-North, which is substantially reversed compared to the ranking of the best courses. From a gender point of view, we find five degree courses with female prevalence among the worst ones. In both rankings-those with the best and those with the worst courses in science-we find female gender-dominated degree courses in limited numbers. This result is common in the science area, as confirmed in the scientific literature on the subject (see Card & Payne, 2021). Despite this evidence, in Italy, in recent years, there has been a change in this trend.

In the ranking of the 20 most efficient degree courses in the health sciences, shown in the top panel of Table 4, we only find courses in the center-North, with a very high frequency of degree courses in Milan universities (11 out of 20). The regional aspect is important for health degree courses. Any university offering a course in medicine is required to establish an agreement with the regional health system. Therefore, it is clear that interregional differences in health systems are also reflected in this ranking. All of these courses are female-gender prevalent (highlighted in bold in the table). This result is not surprising, because it is well known that the presence of women is predominant in this disciplinary area. Among the 20 least efficient degree courses, displayed in the bottom panel of Table 4, considering an average of the period being analyzed, we find 13 degree courses in Southern Italy and seven in the center-North; therefore, this situation is substantially reversed compared to the ranking of the best university courses. Only one course

Science			
Most Efficient			
Degree	Туре	University	ISCED_F_1dgt
Ingegneria gestionale	L-9	University of Bologna	07
Ingegneria informatica	L-8	Polytechnic University of Turin	06
Biologia molecolare	L-13	University of Padua	05
Ingegneria Biomedica	L-8	University of Genoa	06
Biotecnologie	L-2	University of Padua	05
Ingegneria dell'Automazione	L-8	Polytechnic University of Milan	06
Design per la moda	L-4	University of Campania Luigi Vanvitelli	02
Ingegneria e Scienze Informatiche	L-8	University of Bologna	06
Biotecnologie*	L-2	University of Pisa	05
Biotecnologie	L-2	University of Turin	05
Ingegneria Gestionale	L-8	Sapienza University of Rome	06
Biotecnologie	L-2	University of Eastern Piedmont	05
Ingegneria dei Materiali e delle Nanotecnologie	L-9	Polytechnic University of Milan	07
Fisica	L-30	University of Pisa	05
Scienze dell'Alimentazione e della Nutrizione Umana	L-13	Biomedical University of Rome	05
Ingegneria Meccanica	L-9	University of Modena and Reggio Emilia	07
Biotecnologie	L-2	Sapienza University of Rome	05
Design della moda e arti multimediali	L-4	Iuav University of Venice	02
Design del prodotto ingustriale	L-4	University of Bologna	02
Ingegneria Clinica	L-9	Sapienza University of Rome	07
Less Efficient			
Degree	Туре	University	ISCED_F_1dg
Biotecnologie	L-2	Basilicata University	05
Ingegneria Civile e Ambientale	L-7	Basilicata University	07
Fisica	L-30	University of Catania	05
Corso di laurea in Ottica e Optometria	L-30	University of Naples Federico II	05
Ingegneria dell'Edilizia	L-23	University of Rome II "Tor Vergata"	07
Ingegneria edile	L-23	University of Bologna	07
Ingegneria Elettronica e Informatica	L-8	University of Messina	06
Ingegneria Industriale	L-9	University of Messina	07

Table 3 List of the 20 most efficient three-year degree courses in the scientific area (top) and the20 least efficient three-year degree courses in the scientific area (bottom)

Science			
Most Efficient			
Degree	Туре	University	ISCED_F_1dgt
Scienze e Tecnologie Informatiche	L-31	Basilicata University	06
Ingegneria Civile	L-7	University of Campania Luigi Vanvitelli	07
Ingegneria per l'ambiente e il territorio	L-7	University of Cagliari	07
Scienze geologiche	L-34	University of Calabria	05
Ingegneria Civile e Ambientale	L-7	University of Rome II "Tor Vergata"	07
Ingegneria civile e ambientale	L-7	University of Catania	07
Ingegneria Medica	L-9	University of Rome II "Tor Vergata"	07
Ingegneria civile e dei sistemi edilizi	L-7	University of Messina	07
Design e Arti	L-4	Free University of Bozen-Bolzano	02
Ingegneria Civile e Ambientale	L-7	Mediterranean University of Reggio Calabria	07
Scienze Ambientali e Naturali	L-32	University of Catania	05
Ingegneria Edile	L-23	University of Naples Federico II	07

Table 3 (continued)

Note: "Bold letter" indicates female gender predominance and "*" gender neutral

(the worst, in terms of efficiency) is male-gender prevalent, and three out of 20 are neutral-gender prevalent.

In the ranking of the 20 most efficient degree courses in the social sciences, shown in the top panel of Table 5, we only find courses from the central-Northern regions, with a very high frequency of degree courses in Milan universities (12 out of 20). This evidence depends on the presence, in the center-North, of universities considered to be excellent in the economic and social sciences. Many of these courses (15 out of 20) are female oriented. This result is due to pedagogy and social science courses, which mainly attract female students (Francesconi & Parey, 2018). Continuing with the evaluation of the average efficiency of courses, the bottom panel of Table 5 reports the 20 degree courses deemed least efficient. We find 12 degree courses from Southern Italy and eight from central-Northern Italy; therefore, this situation is substantially reversed with respect to the ranking of the most efficient social science courses. All of these courses, except the first one, are female oriented (highlighted in bold). This result is in line with what was previously described—namely, the fact that many courses of study in this area find the presence of many female students.

In the ranking of the 20 most efficient degree courses in the humanities, displayed in the top panel of Table 6, we find many courses in the central-Northern regions, but, unlike the previously analyzed area (social sciences), the frequency of degree

 Table 4
 List of the 20 most efficient three-year degree courses in the health science area (top) and the 20 least efficient three-year degree courses in the health science area (bottom)

Health Science			
Most Efficient			
Degree	Туре	University	ISCED_F_1dgt
Tecniche audioprotesiche	L/SNT3	University of Milan	09
Igiene dentale	L/SNT3	Vita-Salute San Raffaele University	09
Logopedia	L/SNT2	Catholic University of the Sacred Heart	09
Infermieristica	L/SNT1	University of Bologna	09
Terapia occupazionale	L/SNT2	Catholic University of the Sacred Heart	09
Fisioterapia	L/SNT2	Vita-Salute San Raffaele University	09
Tecniche di radiologia medica, per immagini e radioterapia	L/SNT3	Catholic University of the Sacred Heart	09
Tecniche della prevenzione nell'ambiente e nei luoghi di lavoro	L/SNT4	Catholic University of the Sacred Heart	09
Tecnica della riabilitazione psichiatrica	L/SNT2	University of Rome II "Tor Vergata"	09
Terapia della neuro e psicomotricità dell'età evolutiva	L/SNT2	University of Rome II "Tor Vergata"	09
Dietistica	L/SNT3	Catholic University of the Sacred Heart	09
Scienza della Nutrizione	L-29	University of Urbino "Carlo Bo"	05
Fisioterapia	L/SNT2	Catholic University of the Sacred Heart	09
Tecniche ortopediche	L/SNT3	Catholic University of the Sacred Heart	09
Tecniche audioprotesiche	L/SNT3	University of Padua	09
Educazione professionale	L/SNT2	University of Ferrara	09
Infermieristica	L/SNT1	Biomedical University of Rome	09
Educazione professionale	L/SNT2	University of Insubria	09
Ostetricia	L/SNT1	Catholic University of the Sacred Heart	09
Tecniche di radiologia medica, per immagini e radioterapia	L/SNT3	Biomedical University of Rome	09

Health Science			
Most Efficient			
Degree	Туре	University	ISCED_F_1dgt
Less Efficient			
Degree	Туре	University	ISCED_F_1dgt
Tecniche di laboratorio biomedico	L/SNT3	University of Messina	09
Fisioterapia	L/SNT2	University of Sassari	09
Ostetricia	L/SNT1	University of Firenze	09
Scienze e tecnologie erboristiche*	L-29	University of Milan	05
Tecniche di radiologia medica, per immagini e radioterapia	L/SNT3	Marche Polytechnic University	09
Scienze e tecnologie erboristiche e dei prodotti per la salute	L-29	University of Bari	05
Tecniche di radiologia medica, per immagini e radioterapia	L/SNT3	University of Siena	09
Ostetricia	L/SNT1	University of Catania	09
Tecniche di neurofisiopatologia	L/SNT3	University of Naples Federico II	09
Scienze Tossicologiche e Controllo di Qualità*	L-29	University of Cagliari	05
Ostetricia	L/SNT1	University of Rome II "Tor Vergata"	09
Corso di Laurea interfacoltà in Scienze Erboristiche	L-29	University of Naples Federico II	05
Corso di laurea in Controllo di Qualità	L-29	University of Naples Federico II	05
Scienze e sicurezza chimico tossicologiche dell'ambiente*	L-29	University of Milan	05
Ostetricia	L/SNT1	University of Messina	09
Tecniche Erboristiche	L-29	University of Salerno	05
Informazione Scientifica del Farmaco e dei Prodotti per la Salute	L-29	University of Calabria	05
Scienze Farmaceutiche Applicate	L-29	Sapienza University of Rome	05
Scienza della Nutrizione	L-29	University of Calabria	05
Scienze farmaceutiche applicate	L-29	University of Catania	05

Table 4 (continued)

Note: "Bold letter" indicates female gender predominance and "*" gender neutral

 Table 5
 List of the 20 most efficient three-year degree courses in the social science area (top) and the 20 least efficient three-year degree courses in the social science area (bottom)

Social Science			
Most Efficient			
Degree	Туре	University	ISCED_F_1dg
Scienze e tecniche psicologiche	L-24	University of Milano-Bicocca	03
Scienze e tecniche psicologiche	L-24	Vita-Salute San Raffaele University	03
Economia e finanza internazionale	L-33	Bocconi University	03
Economia e Management	L-18	LUISS University	04
Linguaggi dei media	L-20	Catholic University of the Sacred Heart	03
Economia e finanza	L-18	Bocconi University	04
Scienze internazionali e istituzioni europee	L-36	University of Milan	03
Mediatori per l'intercultura e la coesione sociale in Europa	L-39	University for Foreigners "D. Alighieri" of R.C.	09
Business and Economics	L-18	University of Bologna	04
Economics and Business	L-33	LUISS University	03
Scienze e tecniche psicologiche	L-24	University of Bari	03
Relazioni pubbliche e comunicazione d'impresa	L-20	IULM University of Milan	03
Comunicazione e società	L-20	University of Milan	03
Scienze del turismo e comunità locale	L-15	University of Milano-Bicocca	03
Scienze e Tecniche Psicologiche	L-24	European University of Rome	03
Business	L-18	Bocconi University	04
Economia e gestione dei beni culturali e dello spettacolo	L-18	Catholic University of the Sacred Heart	04
Scienze politiche e delle relazioni internazionali	L-36	Tuscia University	03
Scienze e tecniche psicologiche	L-24	Catholic University of the Sacred Heart	03
Scienze Politiche	L-36	LUISS University	03
Less Efficient			
Degree	Туре	University	ISCED_F_1dg
Scienze politiche e delle relazioni internazionali	L-36	University of Messina	03
Consulente del lavoro	L-14	University of Foggia	04
Diritto dell'impresa	L-14	University of Pisa	04
Economia Aziendale	L-18	University of Calabria	04

Social Science			
Most Efficient			
Degree	Туре	University	ISCED_F_1dg
Scienze dell'amministrazione	L-16	University of Palermo	03
Scienze dell'amministrazione e	L-16	University of Salerno	03
dell'organizzazione			
Scienze del diritto italiano ed	L-14	University of Turin	04
europeo			
Economia	L-33	University of Catania	03
Formazione di operatori turistici	L-15	University of Catania	03
Scienze del servizio sociale	L-39	University of Messina	09
Consulente del lavoro	L-14	University of Padua	04
Servizi giuridici per Lavoro	L-14	University of Cassino	04
[]			
Scienze dei Servizi Giuridici	L-14	University of Cagliari	04
Operatore dei servizi giuridici	L-14	University of Ferrara	04
Scienze dei servizi giuridici	L-14	University of Rome III	04
Scienze dei servizi giuridici	L-14	University of Perugia	04
Scienze dell'amministrazione e	L-16	University of Catania	03
dell'organizzazione			
Scienze dei servizi giuridici	L-14	University of Bari	04
Servizi giuridici	L-14	Catholic University of the	04
		Sacred Heart	
Sociologia e servizio sociale	L-39	University of Catania	09

Table	5	(continued)
-------	---	-------------

Note: "Bold letter" indicates female gender predominance

courses in universities of Milan is only four out of 20. This result confirms that, at the level of three-year degree courses, the disparities between the North and South of Italy are great among the best courses, based on our methodology. With the exception of three courses, all humanities courses are female oriented, in line with expectations. The bottom panel of Table 6 presents the least efficient courses in this area and illustrates a substantially different situation compared to the best ones. Among the 20 least efficient degree courses, we find 18 degree courses in Southern Italy and two in the center-North. These strong territorial imbalances, even in the humanities (thus, degree courses that do not require many resources in terms of infrastructure), are worrisome. Strong disparities exist in terms of educational efficiency between the Northern and Southern universities. The Italian university system seems strongly characterized by polarization. The courses in humanities belong to a female-oriented area (highlighted in bold).

Table 6 List of the 20 most efficient three-year degree courses in the humanities area (top) and the 20 least efficient three-year degree courses in the humanities area (bottom)

Humanities			
Most Efficient			
Degree	Туре	University	ISCED_F_1dgt
Scienze dell'educazione e della formazione	L-19	University of Macerata	01
Scienze della Mediazione Interlinguistica e Interculturale	L-12	University of Insubria	02
Interpretariato e comunicazione	L-12	IULM University of Milan	02
Lingue e comunicazione per l'impresa e il turismo	L-12	University of Aosta Valley	02
Lettere	L-10	University of Turin	02
Educatore socio culturale	L-19	University of Salento	01
Scienze dell'educazione e della formazione	L-19	University of Siena	01
Lettere	L-10	University of Milan	02
Educatore servizi per infanzia	L-19	University of Bologna	01
Scienze dell'educazione	L-19	University of Milano-Bicocca	01
Lingue e Culture Europee	L-12	University of Modena and Reggio Emilia	02
Mediazione linguistica e culturale	L-12	Ca' Foscari University of Venice	02
Filosofia	L-5	University of Bergamo	02
Lingue e culture per il turismo	L-12	University of Verona	02
e il commercio internazionale			
Lingue, mercati e culture dell'asia	L-11	University of Bologna	02
Filosofia	L-5	Vita-Salute San Raffaele University	02
Culture e letterature del mondo moderno	L-10	University of Turin	02
Filosofia	L-5	University of Bologna	02
Mediazione linguistica e culturale	L-12	Foreigners University of Siena	02
Lingue e culture moderne	L-11	Suor Orsola Benincasa University of Naples	02
Less Efficient			
Degree	Туре	University	ISCED_F_1dgt
Scienze dei beni Culturali	L-1	University of Bari	02
Lettere e Beni Culturali	L-1	University of Molise	02
Mediazione linguistica e culturale	L-12	University of L'Aquila	02
Lingue, culture e letterature moderne europee	L-11	University of Naples Federico II	02

Humanities			
Most Efficient			
Degree	Туре	University	ISCED_F_1dg
Scienze dell'educazione e della formazione	L-19	University of Catania	01
Lettere	L-10	University of Palermo	02
Musicologia	L-1	University of Pavia	02
Scienze dei Beni Culturali	L-1	Tuscia University	02
Filosofia e teoria dei processi comunicativi	L-5	University of L'Aquila	02
Scienze geografiche per l'ambiente e la salute	L-6	Sapienza University of Rome	03
Lettere	L-10	University of Messina	02
Conservazione dei beni culturali	L-1	University of Campania Luigi Vanvitelli	02
Filosofia	L-5	University of Catania	02
Lettere	L-10	University of L'Aquila	02
Comunicazione e DAMS	L-3	University of Calabria	02
Lettere	L-10	University of Catania	02
Beni Culturali: Conoscenza, Gestione, Valorizzazione	L-1	University of Palermo	02
Lettere e Beni Culturali	L-1	University of Foggia	02
Lingue e culture europee euroamericane ed orientali	L-11	University of Catania	02
Beni culturali	L-1	University of Catania	02

Table 6	(continued)
---------	-------------

Note: "Bold letter" indicates female gender predominance

5.3 Trends and Prospects

We conclude the analysis of the three-year degrees with comments on the geometric mean of the efficiency variation rates to better understand the direction of the dynamism of the individual degree courses. It is important to understand which degree courses have improved the most over the period considered. Continuous improvement, evaluation, and self-evaluation are among the key principles of the Italian legislation on the evaluation of the university teaching system. Figure 3 refers to science courses and offers an overview of the relationship between the efficiency in the first year of analysis and the average rate of change during the observation period. The courses belonging to Southern universities are colored in blue. The top and bottom panels of the chart report the courses with highest and lowest levels of efficiency at the first year, the left and right panel the ones with lowest and highest levels of efficiency levels are characterized by high volatility in the rate of

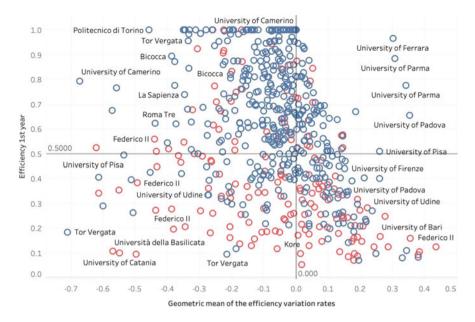


Fig. 3 Change in efficiency of three-year degree courses in science. Efficiency in the first year of analysis (y-axis) versus the average improvement rate of the degree courses (x-axis). Blue circles are courses belonging to Northern-central universities, while red circles are courses belonging to Southern universities

change of efficiency. Some courses that started at a low level of efficiency registered significant improvement rates, while others displayed a consistent deterioration rate, especially for courses of universities in the South.

Figure 4 shows us the same relationship for degree courses in health sciences. These courses exhibit low variability. This is typical of medical degree courses. Accreditation and regulatory provisions are stringent and limit the autonomy of degree courses, which implies a reduced variability in terms of efficiency. From the same picture, we can conclude that degree courses that have shown a consistent positive rate of growth belong to universities located in the North.

Figure 5 provides useful information on the relationship between the rate of change of efficiency and the level of efficiency in the first year for social sciences courses. It is evident that the most efficient courses are located in the center and North. The courses that started at low efficiency levels are equally distributed among the geographical areas. What is important to underline in this graph is that many courses have significant improvement rates. The best courses during the first year, in contrast, have a low variability and, hence, they keep high performance during all observed periods.

Figure 6 shows the same relationship for the three-year degree courses in humanities. We can appreciate that the courses that register low efficiency in the first year of analysis have positive average rates of variation. Few courses have

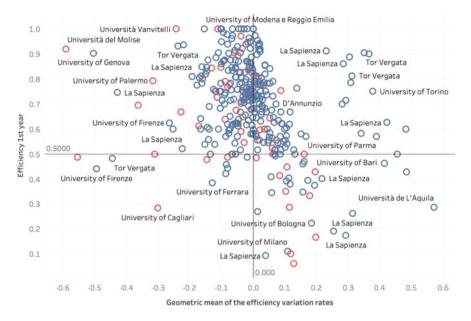


Fig. 4 Change in efficiency of three-year degree courses in health science. Efficiency in the first year of analysis (y-axis) versus the average improvement rate of the degree courses (x-axis). Blue circles are courses belonging to Northern-central universities, while red circles are courses belonging to Southern universities

worsened their low position and find themselves in the lower-left quadrant of the chart. Yet regarding degree courses with a medium-high level of efficiency, the tendency toward a moderate deterioration is generally apparent (top-left panel of the graph).

6 Results on Master's Degrees

6.1 Effect of Size on Efficiency

The analysis of the efficiency of the master's degrees follows the same structure of the analysis carried out on the three-year degree courses presented in the previous section.

Figure 7 in supplementary material shows the impact of size on the efficient frontier of master's degree courses in science. In universities with small numbers, in terms of enrolled students in sciences, there is no effect of the number of enrolled students on the efficiency of the best master's courses. Therefore, the number of enrolled students does not affect the outputs (percentages of graduates within the legal duration of the course and satisfied by the course of study), given the input

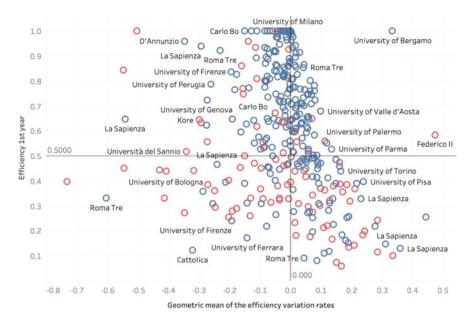


Fig. 5 Change in efficiency of three-year degree courses in social science. Efficiency in the first year of analysis (y-axis) versus the average improvement rate of the degree courses (x-axis). Blue circles are courses belonging to Northern-central universities, while red circles are courses belonging to Southern universities

(the number of teachers per students weighted by the number of teaching hours). There is a negative effect when moving from universities with small-sized science courses to those with medium-sized ones, and then a positive effect of the size in the transition from universities with medium-sized science courses to those with large-sized ones.

The impact of size on the efficiency of the health science master's courses is illustrated in Fig. 8 in supplementary material. There is no influence of the number of students enrolled in degree courses in the health sciences on the most efficient courses of study. The same conclusion can be drawn for the social sciences (see Fig. 9). It is useful to emphasize how the distribution of size in this discipline is quite homogeneous.

Figure 10 in supplementary material shows the impact of size on the efficiency of master's courses in the humanities. The ratios show a negative influence of the size on the efficiency of degree courses in the humanities. As the size of the disciplinary area increases, the effect becomes ever greater and remains constantly negative, indicating that master's courses in humanities are more efficient when the number of students in this area is small.

The relationship between conditional and unconditional efficiency, calculated with respect to the partial frontier with $\alpha = 0.5$, shows the effect of the conditional factor (in our case size) on the distribution of efficiency and therefore on the

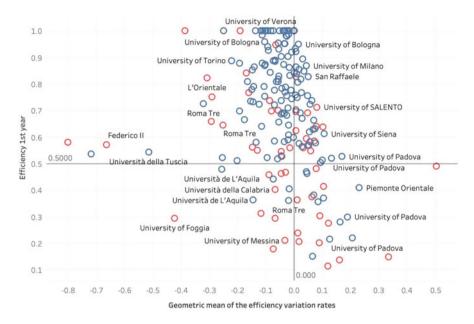


Fig. 6 Change in efficiency of three-year degree courses in humanities. Efficiency in the first year of analysis (y-axis) versus the average improvement rate of the degree courses (x-axis). Blue circles are courses belonging to Northern-central universities, while red circles are courses belonging to Southern universities

convergence process of the least efficient courses compared to those at the efficiency frontier (the best-performing ones).

Figure 11 in supplementary material shows the impact of size on the efficiency distribution of master's courses in science. The effect of students enrolled in this area on the master's degrees courses efficiency distribution is negative in universities with small-sized science departments (0–25,000) and positive in universities with medium-large science departments (30,000-45,000). Hence, the increasing number of enrolled students in this area improves the efficiency of master's courses. Furthermore, it is worthwhile to note that the size has a positive effect on efficiency only starting from some values. Therefore, it seems there is a threshold effect, and this area needs to reach a certain number of enrolled students to have a positive effect on efficiency from an increasing number of enrolled students.

In health and social science (not reported for space reasons), size does not seem to affect the process of convergence of less efficient master's courses toward the efficient frontier, so size does not improve efficiency for health and social science master's degrees. In the case of master's degrees in the humanities, the effect of size on the distribution of efficiency is quite heterogeneous (see Fig. 12 in supplementary material). Fig. 12, however, shows that the size of the humanities (number of enrolled students) certainly has a negative effect on universities with a small area in this field. Concerning universities with medium-sized humanities

areas, the effect seems to be positive, which indicates that growth of enrolled students favors improvement of the efficiency of master's degree courses. This trend is quite similar to science master's degrees.

6.2 Analysis of the Efficiency Scores

Now we move on to assess the efficiency of master's degree courses, focusing on the 20 that performed best and worst on average during the five years considered in the study.

In the ranking of the 20 most efficient master's degree courses in the sciences, shown in the top panel of Table 7, we mainly find courses from the center-North (16 out of 20). The majority of these courses (13 out of 20) belong to female-oriented disciplines and are highlighted in bold in the table.

The bottom panel of Table 7, concerning the less efficient master's degree courses, illustrates a substantially different situation compared to the more efficient master's degree courses. It is interesting to note that this is the first case in which all three of the worst courses in terms of efficiency belong to universities in the center-North. Among the 20 least efficient degree courses, on average, in the five years considered, we find five degree courses from Southern Italy and 15 from central-Northern Italy. Overall, master's degree courses in the sciences present a more balanced situation in the distribution of inefficient courses between the North and South of the country.

All of the courses at the top of the ranking of the least efficient master's degree courses in the sciences are male oriented. The situation is similar to the three-year degrees in the sciences. This finding corroborates our hypothesis that the more developed industrial context in central-Northern Italy plays a central role in improving the efficiency in sciences master's courses. Moreover, the two outputs we have selected—regularity in studies and satisfaction in the courses—are aspects related to the labor market.

In the ranking of the 20 most efficient degree courses in the health sciences, shown at the top of Table 8, we mainly find courses in the center-North (16/20), with a high frequency of degree courses in universities in the Lombardy region (5/20). The ranking shows that a large part (16/20) of health science degrees is female prevalent (highlighted in bold in the table). The bottom part of Table 8, regarding the less efficient master's courses in health science, illustrates a substantially similar situation compared to the more efficient courses in the discipline. Among the 20 least efficient degree courses, in the period studied, we find eight degree courses in universities in Southern Italy and 12 in central-Northern Italy. All these courses, except for "Medicina e Chirurgia" at the University of Pavia, belong to the female-dominated field.

In the ranking of the 20 most efficient degree courses in the social sciences, presented in the top panel of Table 9, we find courses all in universities in the center-North (except one that belongs to Federico II University), with a very high frequency

Table 7List of the 20 most efficient three-year degree courses in the science area (top) and the 20least efficient three-year degree courses in the science area (bottom)

Science			
Most Efficient			
Degree	Туре	University	ISCED_F_1dgt
Scienze Biologiche	LM-6	University of Naples Federico II	05
Scienze dell'educazione motoria e delle attività adattate	LM-67	University of Turin	09
Scienze dell'Alimentazione e della Nutrizione Umana	LM-61	Biomedical University of Rome	05
Molecular biology and genetics	LM-6	University of Pavia	05
Scienze e tecniche dello sport ()	LM-67	University of Perugia	09
Scienze e Tecniche dello Sport	LM-68	University of Bari	09
Biotecnologie Mediche	LM-9	University of Turin	05
Stochastics and data science	LM-40	University of Turin	05
Controllo e sicurezza degli alimenti	LM-70	University of Modena and Reggio Emilia	08
Management delle Attività Motorie e Sportive	LM-47	University of Bologna	04
Ingegneria civile	LM-23	Kore University of Enna	07
Ingegneria Gestionale	LM-31	Sapienza University of Rome	07
Management of Built Environment	LM-24	Polytechnic University of Milan	07
Scienze e Tecniche dello Sport	LM-68	University of Pavia	09
Automation and Control Engineering	LM-25	Polytechnic University of Milan	07
Biotecnologia e Biomedicina	LM-9	Vita-Salute San Raffaele University	05
Scienze e tecnologie alimentari	LM-70	University of Parma	08
Scienze della Nutrizione Umana	LM-61	University of Naples Federico II	05
Geologia degli idrocarburi	LM-74	University of Perugia	05
Natural resources management for tropical rural development	LM-69	University of Firenze	08
Less Efficient			
Degree	Туре	University	ISCED_F_1dg
Ingegneria Elettronica	LM-29	Sapienza University of Rome	07
Ingegneria elettrica	LM-28	University of Naples Federico II	07
Ingegneria Chimica	LM-22	University of Calabria	07
Ingegneria civile	LM-23	University of Padua	07
Architettura	LM-4 C.U.	University of Catania	07

Science			
Most Efficient			
Degree	Туре	University	ISCED_F_1dgt
Ingegneria Robotica e dell'Automazione	LM-25	University of Pisa	07
Ingegneria delle infrastrutture civili e dell'ambiente	LM-23	University of Pisa	07
Ingegneria edile	LM-4 C.U.	University of L'Aquila	07
Ingegneria per l'Ambiente e il Territorio	LM-35	University of Calabria	07
Ingegneria Civile Strutturale e Geotecnica	LM-23	University of Catania	07
Ingegneria edile	LM-4 C.U.	University of Pisa	07
Ingegneria edile	LM-4 C.U.	Marche Polytechnic University	07
Architettura (Progettazione Architettonica)	LM-4	University of Naples Federico II	07
Ingegneria edile	LM-4 C.U.	University of Bologna	07
Ingegneria Civile	LM-23	Sapienza University of Rome	07
Ingegneria per l'Ambiente e il Territorio	LM-35	University of Salerno	07
Ingegneria edile	LM-4 C.U.	University of Trento	07
Ingegneria edile	LM-4 C.U.	University of Padua	07
Ingegneria Biomedica	LM-21	University of Pisa	07
Ingegneria edile	LM-4 C.U.	Sapienza University of Rome	07

Table 7 (continued)

Note: "Bold letter" indicates female gender predominance

of degree courses in universities in Milan (10/20). The majority of these courses (13/20) belong to the female-dominated field and are highlighted in bold in the table. The bottom part of Table 9, regarding the less efficient courses in social sciences, illustrates a substantially different situation compared to the most efficient ones. It is interesting to note that most of these courses are in law disciplines and belong to universities in Southern Italy. Among the 20 least efficient degree courses, on average, for the period under analysis, we find 11 degree courses in Southern Italy and nine in the center-North. It is, therefore, a vastly different situation compared to the ranking of the best courses.

In the ranking of the 20 most efficient degree courses in humanities, exhibited at the top of Table 10, we find nearly all courses in the center-North (18/20) with a high frequency—although a lower one than the three-year degrees—of university degree courses in Milan (6/20). Except for the cognitive science program at the University of Trento, all the best humanities master's degrees belong to female-dominated fields and are highlighted in bold in the table. The bottom part of Table

 Table 8
 List of the 20 most efficient master's degree courses in the health science area (top) and the 20 least efficient master's degree courses in the health science area (bottom)

Health Science			
Most Efficient			
Degree	Туре	University	ISCED_F_1dgt
Chimica e tecnologia farmaceutiche	LM-13	University of Salerno	09
Odontoiatria e protesi dentaria	LM-46	University of Modena and Reggio Emilia	09
Medicina veterinaria	LM-42	University of Parma	08
Odontoiatria e protesi dentaria	LM-46	University of Perugia	09
Scienze delle professioni sanitarie tecniche diagnostiche	LM/SNT3	University of Turin	09
Farmacia	LM-13	University of Camerino	09
Scienze riabilitative delle professioni sanitarie	LM/SNT2	University of Turin	09
Odontoiatria e protesi dentaria	LM-46	University of Campania Luigi Vanvitelli	09
Odontoiatria e protesi dentaria	LM-46	University of Pavia	09
Odontoiatria e protesi dentaria	LM-46	Catholic University of the Sacred Heart	09
Scienze delle professioni sanitarie tecniche assistenziali	LM/SNT3	University of L'Aquila	09
Chimica e tecnologia farmaceutiche	LM-13	University of Perugia	09
Farmacia	LM-13	University of Urbino "Carlo Bo"	09
Scienze infermieristiche e ostetriche	LM/SNT1	University of Milano-Bicocca	09
Scienze riabilitative delle professioni sanitarie	LM/SNT2	University of Padua	09
Odontoiatria e protesi dentaria	LM-46	University of Genoa	09
Scienze delle professioni sanitarie tecniche diagnostiche	LM/SNT3	University of Ferrara	09
Medicina veterinaria	LM-42	University of Milan	08
Odontoiatria e protesi dentaria	LM-46	University of Milano-Bicocca	09
Medicina e chirurgia	LM-41	Magna Græcia University of Catanzaro	09
Less Efficient			
Degree	Туре	University	ISCED_F_1dg
Scienze infermieristiche e ostetriche	LM/SNT1	University of Campania Luigi Vanvitelli	09
Chimica e tecnologia farmaceutiche	LM-13	University of Ferrara	09
Medicina e chirurgia	LM-41	University of Verona	09
Medicina e chirurgia	LM-41	University of Pavia	09

346

Health Science			
Most Efficient			
Degree	Туре	University	ISCED_F_1dgt
Farmacia	LM-13	University of Bologna	09
Farmacia	LM-13	University of Bari	09
Scienze riabilitative delle professioni sanitarie	LM/SNT2	University of Genoa	09
Scienze infermieristiche e ostetriche	LM/SNT1	University of Pavia	09
Scienze delle professioni sanitarie della prevenzione	LM/SNT4	University of Milan	09
Medicina e chirurgia	LM-41	Vita-Salute San Raffaele University	09
Scienze infermieristiche e ostetriche	LM/SNT1	University of Palermo	09
Scienze delle professioni sanitarie della prevenzione	LM/SNT4	University of Turin	09
Farmacia	LM-13	University of Calabria	09
Medicina e chirurgia	LM-41	University of Perugia	09
Medicina e chirurgia 'F'	LM-41	Sapienza University of Rome	09
Farmacia	LM-13	University of Cagliari	09
Medicina e chirurgia	LM-41	University of Bologna	09
Scienze delle professioni sanitarie tecniche diagnostiche	LM/SNT3	University of Naples Federico II	09
Scienze riabilitative delle professioni sanitarie	LM/SNT2	University of L'Aquila	09
Odontoiatria e protesi dentaria	LM-46	University of L'Aquila	09

Table 8 (continued)

Note: "Bold letter" indicates female gender predominance

10 reports degree courses rated as less efficient. Among the twenty less efficient degree courses, we find 13 degree courses in Southern Italy and seven in the center-North; therefore, the situation is substantially reversed compared to the ranking of the best master's courses in humanities.

6.3 Trends and Prospects

This section is devoted to the analysis of changes in efficiency of master's degrees in order to better understand the direction of the dynamism of the degree courses. University legislation is geared toward improving quality. Therefore, it is useful to understand which master's course has improved the most or which one has deteriorated the most, starting from the initial level of efficiency of the degree

Table 9	List of the 20 most	efficient master's	degree courses	in the social	science area (top) and
the 20 le	ast efficient master's	degree courses in	the social scien	ce area (bott	om)

Social Science			
Most Efficient			
Degree	Туре	University	ISCED_F_1dgt
Environmental and Food Economics	LM-76	University of Milan	04
Marketing	LM-77	LUISS University	04
Studi e ricerche interdisciplinari sull'Europa Orientale	LM-52	University of Bologna	03
Food marketing e strategie commerciali	LM-77	Catholic University of the Sacred Heart	04
Management	LM-77	Catholic University of the Sacred Heart	04
Psicologia	LM-51	Vita-Salute San Raffaele University	03
Management Internazionale*	LM-77	Bocconi University	04
Psicologia clinica	LM-51	University of Bologna	03
Psicologia per il benessere	LM-51	Catholic University of the Sacred Heart	03
Marketing Management*	LM-77	Bocconi University	04
Psicologia del lavoro, delle organizzazioni e delle risorse umane	LM-51	University of Bologna	03
Economia e Finanza	LM-56	University of Naples Federico II	03
Business Administration—Gestione d'impresa	LM-77	University of Rome II "Tor Vergata"	04
Resource economics and sustainable development	LM-56	University of Bologna	03
Economia e Management nelle Arti, Cultura, Media e Intrattenimento*	LM-77	Bocconi University	04
Valutazione del funzionamento individuale in psicologia clinica e della salute	LM-51	University of Perugia	03
Management	LM-77	LUISS University	04
Amministrazione, finanza aziendale e controllo*	LM-77	Bocconi University	04
Amministrazione, finanza e controllo	LM-77	LUISS University	04
Economia e Management dell'Innovazione e della Tecnologia	LM-56	Bocconi University	03

Social Science			
Most Efficient			
Degree	Туре	University	ISCED_F_1dgt
Less Efficient			
Degree	Туре	University	ISCED_F_1dgt
Giurisprudenza	LMG/01	Parthenope University of Naples	04
Statistica ed Informatica per le Decisioni e le Analisi di Mercato	LM-82	University of Calabria	05
Comunicazione della cultura e dello spettacolo	LM-65	University of Catania	02
Economia e Diritto*	LM-77	University of Padua	04
Management della Pubblica Amministrazione	LM-63	University of Catania	03
Innovazione e servizio sociale	LM-87	University of Padua	09
Scienze Economiche	LM-56	University of Rome III	03
Scienze dello spettacolo e produzione multimediale	LM-65	University of Padua	02
Finanza e assicurazioni	LM-16	Sapienza University of Rome	04
Giurisprudenza	LMG/01	University of Ferrara	04
Scienze Pedagogiche e Progettazione Educativa	LM-85	University of Catania	01
Giurisprudenza	LMG/01	University of Teramo	04
Giurisprudenza	LMG/01	University of Salerno	04
Giurisprudenza	LMG/01	University of Sannio	04
Scienze statistiche	LM-82	Sapienza University of Rome	05
Scienze Statistiche	LM-82	University of Padua	05
Giurisprudenza*	LMG/01	University of Molise	04
Giurisprudenza	LMG/01	University of Messina	04
Giurisprudenza	LMG/01	University of Catania	04
Giurisprudenza*	LMG/01	University of Padua	04

Table 9 (continued)

Note: "Bold letter" indicates female gender predominance and "*" gender neutral

course. This will help in understanding the dynamism of the master's courses of the Italian university system.

As done in the previous section, we present the results by relating the level of efficiency in the first year of analysis and the average improvement rate of each master's degree course. In the following graphs, the units in red are the master's degree courses offered in universities located in Southern Italy, and the circles in blue are the master's degree courses offered in universities in central-Northern Italy.

The results for the science master's degree programs are shown in Fig. 13 in supplementary material. For most of them, the rate of change is low. Master's

 Table 10
 List of the 20 most efficient master's degree courses in the humanities area (top) and the 20 least efficient master's degree courses in the humanities area (bottom)

Humanities			
Most Efficient			
Degree	Туре	University	ISCED_F_1dgt
Traduzione specializzata	LM-94	University of Bologna	02
Gestione di contenuti digitali per i media, le imprese e i patrimoni culturali	LM-19	Catholic University of the Sacred Heart	03
Scienze della formazione primaria	LM-85	University of L'Aquila	01
Editoria e giornalismo	LM-19	University of Verona	03
Cognitive Science Scienze Cognitive	LM-55	University of Trento	03
Scienze della formazione primaria	LM-85	University of Macerata	01
Lingua e cultura italiane per stranieri	LM-39	University of Bologna	02
Filologia, letterature e storia dell'antichità	LM-15	University of Turin	02
Diagnostica dei Beni Culturali	LM-11	University of Salento	05
Comunicazione per l'impresa, i media e le organizzazioni complesse	LM-19	Catholic University of the Sacred Heart	03
Italianistica, culture letterarie europee, scienze lunguistiche	LM-14	University of Bologna	02
Geografia e scienze territoriali	LM-80	University of Turin	03
Interpretariato e traduzione editoriale, settoriale	LM-94	Ca' Foscari University of Venice	02
Scienze linguistiche	LM-38	Catholic University of the Sacred Heart	02
Scienze della formazione primaria	LM-85	University of Bologna	01
Scienze della formazione primaria	LM-85	University of Udine	01
Lingue e culture per la comunicazione e la cooperazione internazionale	LM-38	University of Milan	02
Lingue, Culture, Turismo	LM-37	University of Eastern Piedmont	02
Lingue, letterature e culture straniere	LM-37	Catholic University of the Sacred Heart	02
Traduzione specialistica e interpretariato di conferenza	LM-94	IULM University of Milan	02

Humanities			
Most Efficient			
Degree	Туре	University	ISCED_F_1dgt
Less Efficient			
Degree	Туре	University	ISCED_F_1dgt
Scienze filosofiche	LM-78	University of Catania	02
Studi letterari e culturali	LM-14	University of L'Aquila	02
Storia dell'arte	LM-89	University of Firenze	02
Storia dell'arte	LM-89	University of Turin	02
Conservazione e restauro dei beni culturali	LMR/02	University of Palermo	05
Archeologia	LM-2	University of Palermo	02
Beni archeologici e storico-artistici	LM-2	D'Annunzio University of Chieti–Pescara	02
Filologia moderna	LM-14	University of Catania	02
Scienze archeologiche	LM-2	University of Padua	02
Archeologia	LM-2	University of Pisa	02
Archeologia e Storia dell'arte	LM-2	University of Naples Federico II	02
Storia e cultura dei paesi mediterranei	LM-84	University of Catania	02
Filologia classica	LM-15	University of Catania	02
Archeologia e storia dell'arte	LM-2	University of Campania Luigi Vanvitelli	02
Lingue per la cooperazione internazionale	LM-38	University of Catania	02
Archeologia	LM-2	University of Siena	02
Antropologia e linguaggi dell'immagine	LM-1	University of Siena	03
Lingue e culture europee ed extraeuropee	LM-37	University of Catania	02
Storia dell'arte e beni culturali	LM-89	University of Catania	02
Lingue e Civiltà Orientali	LM-36	Sapienza University of Rome	02

Table 10 (continued)

Note: "Bold letter" indicates female gender predominance

degrees that have a low to medium level of efficiency in the first year and improve significantly can be seen in the lower-right quadrant of the figure. Regarding the courses in the health sciences, as presented in Fig. 14 in supplementary material, we note a greater variability compared to the three-year degrees in the same area. Furthermore, it is evident from the graph that master's courses that started from a situation of high efficiency show positive variation rates (upper-right quadrant of the figure). Therefore, these courses further increase the efficiency. The courses that started from a low level of efficiency further worsened their performance (lower-right quadrant of the figure), except few of them, and especially the courses in Federico II University, which start from a very low level of efficiency but improve their performance and register the highest rate of positive efficiency change. As for the social sciences, displayed in Fig. 15 in supplementary material as a pyramid structure, the courses that started with particularly good efficiency have undergone little variation. The degree courses that started from lower efficiency, in contrast, have registered a high level of variability in the average rate of change. As for the humanities master's degree courses, as revealed in Fig. 16 in supplementary material, the courses that already started from a good position have mostly improved. Unfortunately, many post-graduate courses that had lower levels of efficiency have deteriorated, especially in the North (blue circles in the lower-left quadrant in the figure).

7 Conclusion

This chapter contributes to the literature on the evaluation of universities by proposing a new method of evaluating the ranking and performance of Italian universities from a perspective of the efficiency of the teaching offered at the level of study course, overcoming simple monodimensional indicators used in this context.

For the first time, an evaluation of the efficiency of study courses is proposed and assessed by considering as outputs the number of graduates within the legal duration of the courses and their satisfaction with the course of study followed, and as input the number of teachers per student weighted by the number of teaching hours. The efficiency is calculated taking in account the effect of time and size (number of students enrolled in the disciplinary fields). Furthermore, for the first time for this type of analysis, the results are analyzed in a gender-balance perspective, identifying to which gender-oriented area the best and worst courses belong.

The results highlighted a greater efficiency of the university courses of the universities of the center-North. In addition, the analysis has highlighted how the universities in the islands, especially in Sicily, suffer from serious problems of inefficiency for their courses of study, with a tendency to worsen, as evidenced by the negative temporal variation rates of efficiency.

High efficiency values are obtained in particular from the scientific and health science areas, which involve disciplines with a high technological content strictly connected with the industrial sector. The values of the efficiency of the courses of study in these areas seem to reflect the economic reality of the territories in which they operate. In particular, high values of efficiency in the scientific and health science area study courses in the center-North stand out, where there is an industrial sector capable of absorbing the human capital formed by universities, enhancing their skills, and interacting in the formation of the same through partnerships and projects with the university world aimed mainly at the professional integration of specific figures required by the world of work. This happens mainly for scientific areas, such as engineering, which in Northern Italy has employment rates that

exceed 80%. With regard to gender policies, in this STEM area, an interesting aspect is highlighted: the number of the best courses that are female oriented is growing, while the worst courses are highly male oriented. As far as the health science sector is concerned, the gap between North and South is even wider in terms of degree course efficiency. The management of health care on a regional basis and greater efficiency in the allocation of economic resources in these territories indicates that the universities, which work alongside the hospitals of excellence, widely present in the center-North, also incentivize efficiency, as well as the satisfaction of recent graduates, as seen from the results obtained on the study courses of this disciplinary area.

The humanities area, on the other hand, presents a trend reversal in relation to the efficiency of its study courses, which are also efficient in the South—certainly an encouraging result for this disciplinary area.

A possible extension of this work could consist in the inclusion of variables of the socioeconomic context of the territories in which Italian universities operate territories with different economic resources and employment scenarios, which follow their own dynamics, often divergent from those of the efficiency of university centers. One possibility would be to include postgraduate employment data. The only source in this regard is the AlmaLaurea database, which, however, does not provide information on the type of employment contract.

Another interesting extension of this work could be the application of recently developed efficiency methodologies (see Daraio et al., 2021) able to estimate quality as a latent heterogeneity factor in the efficiency of the university faculty courses providing quality-adjusted rankings of Italian university faculty courses. All these extensions are left for future research.

The main contribution of this work is to have shown how, by using university faculty courses as a relevant unit of analysis, it is possible to apply the new conditional efficiency analysis methodologies to provide multidimensional comparisons and rankings by discipline at the national level. Obviously, the proposed analyses suffer from limitations due to existing data, highlighting the need to invest in the creation of more complete databases based on information coming from different sources.

Acknowledgements We thank ANVUR for the data used in this chapter and in the projects EDUCO, "III Concorso idee di Ricerca" and Giampiero D'Alessandro who helped with the data selection and participants at the ANVUR Meeting (Rome, November 2019) who gave feedback to various versions of this chapter. These individuals and organizations are not responsible for the views expressed here.

Appendix

Let the production process of teaching activities in the university faculty courses be characterized by a vector of *inputs* $X \in \mathbb{R}^{p}_{+}$ that produces a vector of *output* $Y \in \mathbb{R}^{q}_{+}$

and a vector of environmental variables $Z \in \mathbb{R}^d_+$ may affect the performance of this production process. For each time period *t*, the attainable production set $\Psi^z_t \subset \mathbb{R}^{p+q}_+$ can be defined as the support of the conditional probability of being dominated (Cazals et al., 2002; Daraio & Simar, 2005; Mastromarco & Simar, 2015), given by

$$H_{X,Y|Z}^{t}(x, y|z) = \operatorname{Prob} \left(X \le x, Y \ge y | Z = z, T = t \right).$$
(A1)

As Mastromarco and Simar (2015) suggest, for each period t, the *conditional output-oriented efficiency* of a production plan (x, y) facing conditions z, is defined as

$$\lambda_t (x, y|z) = \sup \left\{ \lambda | (x, \lambda y) \in \Psi_t^z \right\} = \sup \left\{ \lambda | S^t_{Y|X,Z} (\lambda y|x, z) > 0 \right\}$$
(A2)

where $S_{Y|X,Z}^{t}(y|x,z) = \operatorname{Prob}(Y \ge y|X \le x, Z = z, T = t)$ is a nonstandard conditional survival function.

The *unconditional output-oriented efficiency* of the production plan (x, y) is given by

$$\lambda(x, y) = \sup \{\lambda | (x, \lambda y) \in \Psi\} = \sup \{\lambda | S_{Y|X}(\lambda y | x) > 0\}$$
(A3)

where $S_{Y+X}(y|x) = \operatorname{Prob}(Y \ge y|X \le x)$ is a nonstandard survival function conditioned only to the inputs but non-conditioned to time and *Z*.

The estimation of conditional distributions $S_{Y|X,Z}^{t}(y|x,z)$ where we condition on $X \le x$ and a particular value of Z = z and = t, is given by

$$\hat{S}_{Y|X,Z}^{t}(y|x,z) = \frac{\sum_{j=(i,v)} I(x_{j} \le x, y_{j} \ge y) K_{h_{z}}(z_{j}-z) K_{h_{t}}(v-t)}{\sum_{j=(i,v)} I(x_{j} \le x) K_{h_{z}}(z_{j}-z) K_{h_{t}}(v-t)}$$
(A4)

where $K_{(.)}$ are kernels with compact support and $h_{(.)}$ are the bandwidths or smoothing parameters (see Bădin et al., 2010 and 2019, for technical details).¹ Optimal bandwidths are selected by least squares cross-validation (LSCV), which is asymptotically equivalent to the maximum likelihood (see, for example, Li & Racine, 2007). Daraio and Simar (2005, 2007a) and Bădin et al. (2010) discuss in detail how to choose the appropriate bandwidths. They are determined by the estimation of conditional distributions $S_{Y|X,Z}^t(y|x, z)$ on $X \le x$ and a particular value of Z = z and T = t, following the approach suggested by Hall et al. (2004) and Li and Racine (2007).

For our analysis, we follow Daouia and Simar (2007) and Mastromarco and Simar (2015) and apply order- α partial frontiers, to provide efficiency scores more robust to outliers and extreme observations. *Unconditional* and *conditional*

¹ Only the variable Z requires smoothing and appropriate bandwidths.

output-oriented robust (or partial) efficiency scores are defined for any $\alpha \in (0, 1)$, respectively, as follows:

$$\lambda_{\alpha}(x, y) = \sup\left\{\lambda | S_{Y|X}(\lambda y | x) > 1 - \alpha\right\}$$
(A5)

$$\lambda_{t,\alpha}(x, y|z) = \sup\left\{\lambda|S_{Y|XZ}^t(\lambda y|x, z) > 1 - \alpha\right\}$$
(A6)

The partial frontiers do not depend on full support of *Y* under the conditioning, but on a less extreme quantile (unless $\alpha = 1$) and for this reason are also called robust frontiers. The partial frontiers estimated with values of α close to one provide the same information as the full frontier estimates, but do not envelop all the data points and for this reason are more robust to extremes and outliers. By choosing a central quantile, such as the median (i.e., $\alpha = 0.5$), it is possible to investigate the effect of Z on the distribution of inefficiencies. On the contrary, values of α close to one (i.e., $\alpha = 0.99$) allow us to analyze the effect of Z on the efficient frontier.

The ratios to be analyzed are

$$R_{O}(x, y|z, t) = \frac{\lambda_{t}(x, y|z, t)}{\lambda(x, y)}$$
(A7)

whose numerator has been defined in Eq. (A2) and the denominator has been defined in Eq. (A3). To be more robust to extremes and outliers, in this study we applied the robust ratios calculated using the partial robust frontiers of order $-\alpha$ given by

$$R_{O,\alpha}(x, y|z, t) = \frac{\lambda_{t,\alpha}(x, y|z)}{\lambda_{\alpha}(x, y)}$$
(A8)

whose numerator and denominator have been defined, respectively, in Eqs. (A6 and A5).

We apply these efficiency ratios to explore the influence of the external variables Z on the efficient frontier (using $\alpha = 0.99$) and on the distribution of the efficiency (using $\alpha = 0.50$).

To detect the impact of the external (environmental) variables *Z* on the efficient frontier, Daraio and Simar (2005, 2007a, 2007b) and Bădin et al. (2012) propose to plot the ratios of the conditional to unconditional efficiency scores as a function of the *Z* variable. In our *output-oriented* framework, we consider given the input and look at the maximum feasible expansion of the outputs. In this framework, an *increasing trend* of the ratios denotes a *positive* impact of *Z* on the efficient frontier. On the contrary, a *decreasing trend* of the ratios points to a *negative* impact of the *Z* variable on the efficient frontier. A *flat trend* of the ratios identifies *no impact* of the *Z* on the efficient frontier. In our case, the ratios $R_0(x,y|z,t)$ are calculated using $\alpha = 0.99$ to ensure a robust estimation of the full efficient frontier.

To investigate the impact of Z on the distribution of efficiency scores, it is necessary to inspect the plot of the ratios $R_O(x, y|z, t)$ calculated using a frontier that captures the center of the distribution, specifying a $\alpha = 0.50$. Again, an increasing (decreasing) trend of the ratios identifies a positive impact (negative) of the Z on the distribution of the efficiency scores. A flat trend shows no effect of Z on the distribution of efficiency scores.

References

- Agasisti, T., & Dal Bianco, A. (2009). Reforming the university sector: Effects on teaching efficiency—Evidence from Italy. *Higher Education*, 57(4), 477.
- Agasisti, T., & Johnes, G. (2010). Heterogeneity and the evaluation of efficiency: The case of Italian universities. *Applied Economics*, 42(11), 1365–1375.
- Bădin, L., Daraio, C., & Simar, L. (2010). Optimal bandwidth selection for conditional efficiency measures: A data-driven approach. *European Journal of Operational Research*, 201(2), 633– 640.
- Bădin, L., Daraio, C., & Simar, L. (2012). How to measure the impact of environmental factors in a nonparametric production model. *European Journal of Operational Research*, 223(3), 818– 833.
- Bădin, L., Daraio, C., & Simar, L. (2019). A bootstrap approach for bandwidth selection in estimating conditional efficiency measures. *European Journal of Operational Research*, 277, 784–797.
- Bonaccorsi, A., & Daraio, C. (2007a). Theoretical perspectives on university strategy. In A. Bonaccorsi & C. Daraio (Eds.), a cura di (pp. 3–30) EID: 2-s2.0-68049100773.
- Bonaccorsi, A., & Daraio, C. (2007b). Universities as strategic knowledge creators. Some preliminary evidence. In A. Bonaccorsi & C. Daraio (Eds.), *a cura di* (pp. 31–84) EID: 2s2.0-84881859632.
- Bonaccorsi, A., & Daraio, C. (Eds.). (2007c). Universities and strategic knowledge creation. Specialization and Performance in Europe. Edward Elgar Publisher.
- Card, D., & Payne, A. A. (2021). High school choices and the gender gap in STEM. *Economic Inquiry*, 59(1), 9–28.
- Cazals, C., Florens, J. P., & Simar, L. (2002). Nonparametric frontier estimation: A robust approach. Journal of Econometrics, 106(1), 1–25.
- Cooper, S. T., & Cohn, E. (1997). Estimation of a frontier production function for the South Carolina educational process. *Economics of Education Review*, *16*(3), 313–327.
- Daouia, A., & Simar, L. (2007). Nonparametric efficiency analysis: A multivariate conditional quantile approach. *Journal of Econometrics*, 140(2), 375–400.
- Daraio, C. (2018). Nonparametric methods and higher education. In P. Teixeira & J. Shin (Eds.), Encyclopedia of international higher education systems and institutions. Springer. https:// doi.org/10.1007/978-94-017-9553-1_82-1
- Daraio, C., & Bonaccorsi, A. (2017). Beyond university rankings? Generating new indicators on universities by linking data in open platforms. *Journal of the Association for Information Science and Technology*, 68(2), 508–529.
- Daraio, C., Bonaccorsi, A., & Simar, L. (2015a). Rankings and university performance: A conditional multidimensional approach. *European Journal of Operational Research*, 244, 918– 930.
- Daraio, C., Bonaccorsi, A., & Simar, L. (2015b). Efficiency and economies of scale and specialization in European universities. A directional distance approach. *Journal of Informetrics*, 9, 430–448.

- Daraio, C., Heitor, M., Meoli, M., & Paleari, S. (2019). Policy turnaround: Towards a new Deal for research and higher education. Evaluation, rankings and governance for a new era of data science. *Higher Education Quarterly*, 73(1), 3–9.
- Daraio, C., & Simar, L. (2005). Introducing environmental variables in nonparametric frontier models: A probabilistic approach. *Journal of Productivity Analysis*, 24(1), 93–121.
- Daraio, C., & Simar, L. (2007a). Advanced robust and nonparametric methods in efficiency analysis: Methodology and applications. Springer Science & Business Media.
- Daraio, C., & Simar, L. (2007b). Conditional nonparametric frontier models for convex and nonconvex technologies: A unifying approach. *Journal of Productivity Analysis*, 28(1–2), 13– 32.
- Daraio, C., Simar, L., & Wilson, P. W. (2018). Central limit theorems for conditional efficiency measures and tests of the "Separability" condition in nonparametric, two-stage models of production. *The Econometrics Journal*, 21, 170–191.
- Daraio, C., Simar, L., & Wilson, P. W. (2021). Quality as a latent heterogeneity factor in the efficiency of universities. *Economic Modelling*, 99(2021), 105485.
- De Witte, K., & Rogge, N. (2011). Accounting for exogenous influences in performance evaluations of teachers. *Economics of Education Review*, 30(4), 641–653.
- Ferrari, G., & Laureti, T. (2005). Evaluating technical efficiency of human capital formation in the Italian university: Evidence from Florence. *Statistical Methods and Applications*, 14(2), 243–270.
- Francesconi, M., & Parey, M. (2018). Early gender gaps among university graduates. *European Economic Review*, 109, 63–82.
- Hall, P., Racine, J., & Li, Q. (2004). Cross-validation and the estimation of conditional probability densities. *Journal of the American Statistical Association*, 99(468), 1015–1026.
- Johnes, J. (2006). Data envelopment analysis and its application to the measurement of efficiency in higher education. *Economics of Education Review*, 25(3), 273–288.
- Johnes, J. (2015). Operational research in education. *European Journal of Operational Research*, 243(3), 683–696.
- Johnson, A. L., & Ruggiero, J. (2014). Nonparametric measurement of productivity and efficiency in education. Annals of Operations Research, 221(1), 197–210.
- Klumpp, M. (2015). Efficiency in higher education: Requirements, theory, methods and decision areas. In J. Huisman & M. Tight (Eds.), *Theory and Method in Higher Education Research* (pp. 93–118). Emerald Group Publishing.
- Laureti, T. (2008). Modelling exogenous variables in human capital formation through a heteroscedastic stochastic frontier. *International Advances in Economic Research*, 14(1), 76–89.
- Laureti, T., Secondi, L., & Biggeri, L. (2014). Measuring the efficiency of teaching activities in Italian universities: An information theoretic approach. *Economics of Education Review*, 42, 147–164.
- Li, Q., & Racine, J. S. (2007). Nonparametric econometrics: Theory and practice. Princeton University Press.
- Mastromarco, C., & Simar, L. (2015). Effect of FDI and time on catching up: New insights from a conditional nonparametric frontier analysis. *Journal of Applied Econometrics*, 30(5), 826–847.
- Mastromarco, C., Toma, P., & Daraio, C. (2019). Exploring the teaching activities of the Italian universities through conditional efficiency analysis. In G. Catalano, C. Daraio, M. Gregori, H. F. Moed, & G. Ruocco (Eds.), *Proceedings of the 17th international conference on Scientometrics & Informetrics, 2-5 September 2019* (pp. 2656–2657). Sapienza University of Rome, Italy, Edizioni Efesto, ISBN: 978-88-3381-118-5, August 2019.
- Nigsch, S., & Schenker-Wicki, A. (2015). Frontier efficiency analysis in higher education. In Incentives and performance (pp. 155–170). Springer.
- Ruggiero, J. (1996). On the measurement of technical efficiency in the public sector. *European Journal of Operational Research*, 90, 553–565.

- Witte, K. D., & López-Torres, L. (2017). Efficiency in education: A review of literature and a way forward. *Journal of the Operational Research Society*, 68(4), 339–363.
- Worthington, A. C. (2001). An empirical survey of frontier efficiency measurement techniques in education. *Education Economics*, 9(3), 245–268.

Camilla Mastromarco (Ph.D., University of Glasgow) is a Professor of Econometrics at the University of Calabria. Her research interests are in the areas of parametric and nonparametric econometrics.

Pierluigi Toma (Ph.D., University of Salento) is an Assistant Professor of Econometrics at the University of Salento. His research interests are related to nonparametric methods applied to environmental and innovation economics.

Cinzia Daraio (Ph.D., Sant'Anna School of Advanced Studies) is a Professor of Management Engineering at the University of Rome La Sapienza. Her research interests include methodological and empirical studies in efficiency analysis, science and technology indicators, and higher education microdata.

Open Access This chapter is licensed under the terms of the Creative Commons Attribution 4.0 International License (http://creativecommons.org/licenses/by/4.0/), which permits use, sharing, adaptation, distribution and reproduction in any medium or format, as long as you give appropriate credit to the original author(s) and the source, provide a link to the Creative Commons license and indicate if changes were made.

The images or other third party material in this chapter are included in the chapter's Creative Commons license, unless indicated otherwise in a credit line to the material. If material is not included in the chapter's Creative Commons license and your intended use is not permitted by statutory regulation or exceeds the permitted use, you will need to obtain permission directly from the copyright holder.

