## ROYAL SOCIETY OPEN SCIENCE

#### royalsocietypublishing.org/journal/rsos

# Research



**Cite this article:** Lundy J *et al.* 2023 Cuisine in transition? Organic residue analysis of domestic containers from 9th-14th century Sicily. *R. Soc. Open Sci.* **10**: 221305. https://doi.org/10.1098/rsos.221305

Received: 6 October 2022 Accepted: 13 February 2023

Subject Category:

Chemistry

Subject Areas:

organic chemistry

#### Keywords:

archaeology, medieval Sicily, organic residue analysis, cuisine, ceramics

#### Author for correspondence:

Jasmine Lundy e-mails: jasmine.lundy@york.ac.uk, jasminelundy@gmail.com

This article has been edited by the Royal Society of Chemistry, including the commissioning, peer review process and editorial aspects up to the point of acceptance.

Electronic supplementary material is available online at https://doi.org/10.6084/m9.figshare.c. 6442442.



THE ROYAL SOCIETY PUBLISHING

# Cuisine in transition? Organic residue analysis of domestic containers from 9th-14th century Sicily

Jasmine Lundy<sup>1</sup>, Lea Drieu<sup>1,2</sup>, Paola Orecchioni<sup>3</sup>, Antonino Meo<sup>3</sup>, Veronica Aniceti<sup>4,5</sup>, Girolamo Fiorentino<sup>6</sup>, Milena Primavera<sup>6</sup>, Helen Talbot<sup>1</sup>, Alessandra Molinari<sup>3</sup>, Martin O. H. Carver<sup>1</sup> and Oliver E. Craig<sup>1</sup>

<sup>1</sup>Department of Archaeology, BioArCh, University of York, York YO10 5ND, UK <sup>2</sup>Université Côte d'Azur, CNRS, CEPAM, Nice UMR 7264, France <sup>3</sup>Dipartimento di Storia, Patrimonio Culturale, Formazione e Società, Università degli Studi di Roma Tor Vergata, Rome 00133, Italy

<sup>4</sup>'Antonino Sallinas', Regional Archaeological Museum of Palermo, Palermo 90133, Italy <sup>5</sup>Department of Natural History, University Museum of Bergen, Bergen 5007, Norway <sup>6</sup>Laboratory of Archaeobotany and Palaeoecology, Università del Salento, Lecce 73100, Italy

JL, 0000-0001-8250-7697; LD, 0000-0002-7324-4925;
HT, 0009-0001-7402-2830; MOHC, 0000-0002-7981-5741;
OEC, 0000-0002-4296-8402

From the 9th to 14th centuries AD, Sicily experienced a series of rapid and quite radical changes in political regime, but the impact of these regime changes on the lives of the people that experienced them remains largely elusive within the historical narrative. We use a multi-faceted lipid residue approach to give direct chemical evidence of the use of 248 everyday domestic ceramic containers from Islamic and post-Islamic contexts in western Sicily to aid our understanding of daily habits throughout this period of political change. A range of commodities was successfully identified, including animal fats, vegetable products, fruit products (potentially including wine) and plant resins. The study highlights the complexity of residues in early medieval Mediterranean society as, in many cases, mixtures of commodities were observed reflecting sequential cooking events and/or the complex mixtures reflective of medieval recipes. However, overall, there were no clear changes in the composition of the residues following the imposition of Norman control over the island and through subsequent periods, despite some differences between urban centres and

 $\hfill \odot$  2023 The Authors. Published by the Royal Society under the terms of the Creative Commons Attribution License http://creativecommons.org/licenses/by/4.0/, which permits unrestricted use, provided the original author and source are credited.

rural sites. Thus, lending to the idea that post-Islamic populations largely flourished and benefited from the agricultural systems, resources and recipes left by their predecessors.

## 1. Introduction

Understanding the impact of major political changes in the past on everyday social and economic practices is a major goal in historical archaeology. The Mediterranean island of Sicily has become a focus point for these investigations, given its long history of colonization and control by different political 'regimes'. The 9th-14th centuries were particularly tumultuous. During this period, the inhabitants of the island experienced socio-economic, political and religious change, with four successive regimes: Islamic, Norman, Swabian and Aragonese. However, the impact of these changes on the lives of farmers, merchants and their families was largely undocumented and therefore requires careful archaeological investigation to be understood [1]. By undertaking chemical analysis to determine the use of domestic cooking pots over this 600-year period, here we explore changes in regime on the population of Sicily through the lens of cuisine.

Cuisine, the way in which foods are combined, prepared and consumed, can yield important insight into everyday life. Culinary habits are often linked, but by no means limited to, socioeconomic factors such as food availability and foodscapes, wealth, faith, and the technologies available for the procurement and processing of food. It is hypothesized that the complexity of the transitions experienced in Sicily from the 9th to 14th centuries are probably reflected in the culinary habits of the populations that experienced them. As utilitarian artefacts, domestic cooking pots that are routinely found through archaeological investigation might be expected to capture a significant subset of foodstuffs processed daily. Organic residue analysis (ORA) of these domestic cooking wares can give direct chemical evidence of their contents and yield important insight into the types of foodstuffs that were prepared and combined by the communities that used them.

A recent study of Islamic cooking pots and other domestic containers from 9th-12th century contexts in Sicily has shown that a wide range of animal products, fruits and vegetables were processed, and has yielded important insight into the use of resources in both urban and rural contexts under the same regimes [2]. Previously, residue analysis has been undertaken on pottery from Italian 12th-13th century contexts [3–7], and this approach has also been used to examine the impact of the Norman conquest of England on culinary habits, with particular focus on lesser represented rural populations [8]. However, to date, no study has assessed the use of pottery vessels in post-Islamic contexts in Sicily.

To further understand the impact of these regime changes on culinary choices, 114 cooking wares obtained from Islamic, Swabian and Aragonese contexts from the urban site of Mazara del Vallo and Norman and Swabian contexts from the rural settlement of Casale San Pietro were analysed using ORA. These results are compared with 134 previously published data from Islamic contexts from Palermo and Casale San Pietro [2] to enable an in-depth comparison of pottery use in western Sicily over this significant period of transition and between different socio-economic settings (total 248 samples).

In order to gain greater depth of understanding regarding the commodities used over this period, a multi-faceted organic residue approach was implemented. A range of gas chromatography (GC) and mass spectrometry techniques were applied to identify these residues including selected ion monitoring (SIM) modes to identify aquatic biomarkers and alkylresorcinols [9,10] and gas chromatography-combustion-isotope ratio mass spectrometry (GC-C-IRMS) [11] to help distinguish between animal fats [12,13] (see Methods). We also employed a further extraction method to extract small organic acids to support identification of grapevine and other fruit products in these ceramics [14–16].

The primary objectives were to address the following questions:

- 1. How do the contents of domestic containers from Norman, Swabian and Aragonese contexts compare with domestic containers from Islamic contexts in Sicily?
- 2. How were culinary practices changed or maintained in both urban and rural settings as a result of these transitions?

## 2. Historical context

Sicily was a major supplier of grain to both the Roman and Byzantine imperial capitals and was an entrepôt between these great cities and North Africa, helping to maintain the Mediterranean triad of wheat, wine and olive oil. During the 8th century AD, Sicilian trade diminished, and the people of Sicily were obliged to concentrate on feeding themselves. This was achieved in large farming settlements of which Casale San Pietro in central-west Sicily is an example [17]. Following a century of skirmishing, the Muslim army arrived at Mazara in 827 AD and in 831 AD conquered Palermo to set up its capital there. The eventual conquest of the island from the Byzantines in the early 10th century and especially the assumption of power by the Kalbid dynasty led to a period of considerable prosperity. It reopened the door to imports from North Africa and from other parts of the Fatimid empire, notably the new fruits, vegetables and fibre crops, such as rice, sorghum, sugar cane, cotton, spinach, artichokes and citrus fruits, predicted in Watson's 1974 study and endorsed here by botanical evidence from Islamic Mazara [18]. This enlarged the diet, as did the introduction or breeding of larger specimens of sheep [19]. At the same time, chemical analysis of amphorae has shown that the Islamic regime began exporting wine to Christian and Islamic ports alike [14].

The Norman conquest of 1061 did not immediately extinguish Islamic culture, which maintained an important profile in culture, learning and language until the death of Roger II, and his successors at the end of the 12th century. In the 13th century, Sicily fell under the rule of the Swabian and eventual Holy Roman Emperor Frederick II (1198–1250). Muslims then came under considerable pressure culminating in mass deportations to mainland Italy in 1246. In Norman and Swabian times, there may have been a move back to cereals, vines and olives [20]. While the expectation might be that medieval political control would determine aspects of culture, our broader aim here is to uncover the actual life patterns of the Sicilian people, aspects of which might have followed a very different trajectory. Diet and cuisine are particularly strong indicators of cultural allegiance and are the focus of our study that uses the contents of domestic cooking pots as a proxy.

## 3. Sites and samples

#### 3.1. Mazara del Vallo

Mazara del Vallo (MZ) (Trapani) is located on the southwestern coast of Sicily (figure 1). Archaeological investigations in the northwestern part of the town, performed in 1997, have revealed streets with domestic residences and cesspits that serve them. Excavations also reveal a limestone surface with buildings, silos, wells and ditches that cut the ground, dated from the late 7th/ early 8th to the late 17th-18th centuries [21]. Based on these finds, the first Islamic phase was dated to the late 10th-11th century by pit latrines. Later, during the 11th century, after the demise of the major part of the latrines, a pottery workshop was built with pits and a furnace. After the demolition of the pottery workshop, life continued at Mazara del Vallo until the modern period. The majority of 11th century ceramics analysed in this study were obtained from the usage and abandonment layers of a waste pit that served the domestic residences of the town (Latrine 5) from US (19, 27, 31, 45 and 55) [22]. The radiocarbon date from a chicken from US 19 dates between 900-1030 AD at 95% confidence [23]. Two 11th century ceramic samples analysed in this study were obtained from the abandonment layers of the pottery workshop (US 78). Although Palermo was a major ceramic production site during the 9th-11th centuries, Mazara did not rely on kitchen wares produced in Palermo at this time, unlike other places such as Casale San Pietro [2,24]. Instead, Mazara produced its own local ceramics, but because of its coastal location it also received imports from elsewhere, particularly from North Africa. This depicts strong links between Mazara and North Africa at this time. The vessel types from this assemblage consist of cooking pots, pans, stone plates, braziers/tripods and some jugs with evidence of soot marks (electronic supplementary material, S2).

The later pottery comes from decommission of the wells belonging to the mid-13th century (Well 1: US 7), the late 13th century (Well 3: US 52, 71) and the mid-14th century (Well 4: US 176). In these contexts, there is a shift in the types of containers. Of note, there is a rise in glazed cooking wares, particularly partially glazed wares from Messina, where the rim and internal base of the vessel were glazed [25,26]. From 13th-14th century contexts, a selection of partially glazed cooking pots, unglazed pots, bowls/pans, *pentolino* (small cooking pots) and a jug were selected for analysis (electronic supplementary material, S2). The samples selected for this study are from contexts associated with the



Figure 1. Map of Sicily showing the location of Mazara del Vallo, Casale San Pietro and Palermo. The main road between Palermo and Agrigento from north to south is marked on the map.

use of domestic residences and have been dated based on their typology and associated radiocarbon dates [26].

#### 3.2. Casale San Pietro

Casale San Pietro (CLESP) is a site located on the plain of the river Platani outside of the town of Castronovo di Sicilia, in the rural hinterlands of the Palermo province. Excavations in 2016-2019 revealed that the site flourished during the 10th-11th centuries [24,27,28]. An impressive assemblage of ceramics, faunal remains and other material culture was recovered from this period and is described in full elsewhere [2]. In the 12th century, the site was still occupied, either as a small agricultural settlement or a station on the main road between Agrigento and Palermo, and evidence suggests, at least in the early 12th century, new buildings were built, using the pre-existing structures of the Islamic and Roman phases. Towards the later 12th century into the 13th century, it is likely that inhabitants predominantly occupied the nearby town of Castronovo and the Norman castle of San Vitale on the hills overlooking Casale San Pietro. However, ceramics dated to the 12th and 13th centuries found at Casale San Pietro suggests that there was still some domestic occupation at the site in the Norman and Swabian periods, but with a reduced economic profile [24,27,28]. The 10th-12th century ceramics previously studied by ORA consisted of ollae, cooking pots, pans and stone plates. In contrast with Mazara, these ceramics were predominantly imported from Palermo, with a small number of handmade pottery and calcite wares of unknown provenance [2]. In the 12th century, trade networks of ceramics into CLESP changed and new types were observed [24,27,28]. In this assemblage, we see the introduction of new glazed wares imported from northeast Sicily like those in Mazara. In the 13th century, perhaps unsurprisingly, there is a lesser variety in these cooking wares in comparison with the urban centre of Mazara [24,27,28]. Nonetheless, a selection of cooking pots and pans, glazed, partially glazed and unglazed, were analysed in this study (electronic supplementary material, S1).

#### 3.3. Palermo

The ORA of these ceramics was compared with previously published ORA results from 9th-11th century ceramics from three sites in the urban capital of Palermo. The details of these sites and the

ceramics studied are described in full elsewhere [2], but, in brief, a total of 83 vessels were obtained from Castello San Pietro (CSP), La Gancia (GA) and Palazzo Bonagia (PB). These consisted of *ollae*, cooking pots, braziers, lids, pans and stone plates [2,29–31].

## 4. Methods

#### 4.1. Lipid extraction

Following common protocol for the extraction of absorbed residues [2], each ceramic sample was first 'cleaned' by removing the outer layer of the ceramic surface before collecting approximately 2 g of ceramic powder by drilling into the pot. An acidified methanol extraction (AE) method was applied to all samples following common procedure [32]. In brief, a mixture of methanol (4 ml) and sulphuric acid (800 µl) was added to 1 g of ceramic powder alongside an internal standard (10 µl of  $C_{34:0}$ ) before heating at 70°C for 4 h. After centrifuging, the supernatant was extracted and transferred to a clean labelled hatch tube. The lipid extract was separated from the acid by adding 2 ml of *n*-hexane, removing the supernatant and passing through a filter pipette to neutralize the sample with potassium carbonate (K<sub>2</sub>CO<sub>3</sub>). This process was repeated three times. The samples were dried under a gentle stream of nitrogen, and then dissolved in *n*-hexane and transferred to an auto-sampling vial with a micro insert. A second internal standard (10 µl of  $C_{36:0}$ ) was added before analysis by GC techniques.

A solvent extraction (SE) was undertaken on the majority of samples to extract and identify tri-, diand mono-acylglycerols and/or wax esters, which do not remain intact after AE. Briefly, a mixture of dichloromethane-methanol (DCM 2:1, v/v) was added to the remaining 1 g of ceramic sample. The samples were sonicated for 15 min and then centrifuged. The supernatant was transferred to a clean labelled hatch tube. These steps were performed three times. The solution was then dried to completion under a gentle stream of nitrogen.

The ceramic powder remaining after SE was then submitted to acidified butanol extraction (ABE) [15,16]. Here, 2 ml of *n*-hexane and 1 ml of boron trifluoride solution (BF<sub>3</sub>) in butanol were added to the sample. After heating for 2 h at 80°C, the samples were centrifuged. The supernatant was then transferred to a clean labelled hatch tube and neutralized using a saturated solution of sodium carbonate. To ensure no more sample was trapped in the ceramic powder, 2 ml of DCM was added to the sample, vortexed, centrifuged and the supernatant transferred to the same extract. After centrifugation, the organic phase was transferred to a new clean labelled hatch tube. The aqueous phase was extracted twice more with DCM. The combined organic phases were washed twice with water, and dried under nitrogen. The dried extracts from SE and ABE were derivatized by adding N, *O*-bis(trimethylsilyl)trifluoroacetamide (BSTFA) with 1% trimethyl-chlorosilane and heated for 1 h at 70°C. *n*-hexane was added to redissolve the extract before transferring to an auto-sampling vial which contained 10 µl of the second internal standard C<sub>36:0</sub> for GC analysis.

#### 4.2. Gas chromatography-mass spectrometry

AEs and SEs were first screened using GC fitted with a flame ionization detector (FID) for quantification and general screening of preservation. An Agilent 7890A Series gas chromatograph was fitted with a DB1-high temperature (HT) column ( $15 \text{ m} \times 0.32 \text{ mm} \times 0.1 \mu \text{m}$ ). One microlitre of the extract was injected via a splitless injector maintained at a temperature of 300°C. The temperature of the column was kept at 100°C for 2 min and then increased by 20°C every minute until a final temperature of 325°C was reached. A temperature of 325°C was then held for 2 min. Helium was used as the carrier gas at constant flow. The detector was kept at 300°C with hydrogen flow of 30 ml min<sup>-1</sup>. For SEs, the temperature of the column was kept at 50°C for 2 min and then increased by 10°C every minute until a final temperature of 375°C was reached. A temperature of 375°C was then held for 10 min.

To identify molecular profiles, all extracts were analysed using GC-MS. For analysis of AEs and ABEs, the GC component was an Agilent 7890A series attached to an MS Agilent 5975 Inert XL mass selective detector with a quadrupole mass analyser (Agilent Technologies, Cheadle, UK). A DB-5MS (5%-phenyl)-methylpolysiloxane column (30 m × 0.250 mm × 0.25 µm; J&W Scientific, Folsom, CA, USA) was used. The GC column was inserted directly into the ion source of the mass spectrometer. One microlitre of sample was injected via a splitless injector maintained at a temperature of 300°C. Helium at constant flow was used as the carrier gas. The ionization energy of the spectrometer was 70 eV and spectra were obtained by scanning between m/z 50 and 800. The temperature of the column was kept at 50°C

for 2 min and then increased by 10°C every minute until a final temperature of 325°C was reached. A temperature of 325°C was then held for 15 min. For SEs, a HT column and programme were used to detect the presence of tri-, di and mono-acylglycerols (TAGs, DAGs and MAGs) and wax esters. A DB5-HT column (30 m × 0.25 mm × 0.1 µm) was used, and the temperature of the column was kept at 50°C for 2 min and then increased by 10°C every minute until a final temperature of 375°C was reached. To target ions specific to alkylresorcinols SEs were analysed using the same chromatographic conditions with the mass spectrometer in SIM mode. The ions m/z 73, 268, 464, 492, 520, 548, 576, 604 and 632, corresponding to alkylresorcinols with cyclic carbon chain lengths C<sub>17</sub> to C<sub>25</sub>, were monitored.

AEs were also analysed using an Agilent 7890A series chromatograph attached to an MS Agilent 5975 Inert XL mass selective detector with a quadrupole mass analyser (Agilent Technologies, Cheadle, UK) equipped with a DB-23 (50%-Cyanopropyl)-methylpolysiloxane column (60 m × 0.250 mm × 0.25 µm; J&W Scientific, Folsom, CA, USA). The temperature of the column was kept at 50°C for 2 min and then increased by 10°C every minute until 100°C. The temperature increased then until 140°C by 4°C every minute, then until 160°C by 0.5°C every minute and finally until 250°C by 20°C every minute. A SIM mode was used to target different groups of ions. These groups were: m/z 74, 105, 262, 290, 318 and 346 for the detection of  $\omega$ -(o-alkyl phenyl)alkanoic acids of carbon lengths C<sub>16</sub> to C<sub>22</sub> (APAA<sub>16-22</sub>), m/z 74, 87, 213, 270 for TMTD, m/z 74, 88, 101, 312 for pristanic acid, m/z 74, 101, 171, 326 for phytanic acid and m/z 74, 105, 262, 290, 318, 346 for the detection of  $\omega$ -(o-alkyl phenyl)alkanoic acids of carbon lengths C<sub>16</sub> to C<sub>22</sub> (APAA<sub>16-22</sub>).

#### 4.3. Gas chromatography-combustion-isotope ratio mass spectrometry

Stable carbon isotope ( $\delta^{13}$ C) values of the major saturated fatty acids (FA; C<sub>16:0</sub> and C<sub>18:0</sub>) were analysed by GC-C-IRMS. A Delta V Advantage isotope ratio mass spectrometer (Thermo Fisher, Bremen, Germany) linked to a Trace Ultra gas chromatograph (Thermo Fisher) with a GC Isolink II interface was used. This was fitted with a DB-5MS Ultra inert fused silica column (US, 60 m × 0.25 mm × 0.25 µm). One microlitre of sample was injected via a splitless injector maintained at a temperature of 300°C. Helium was used as the carrier gas at a constant flow rate of 3 ml min<sup>-1</sup>. An Agilent 5975C mass spectrometer detector was attached to the column and half of the gas eluting from the column was directed to and ionized in the mass spectrometer. The other half of the gas eluting from the column was directed to the reactor tube to oxidize carbon species in CO<sub>2</sub>. The ionization energy of the mass spectrometer was 70 eV and ion intensities of *m*/*z* 44, 45 and 46 were recorded.

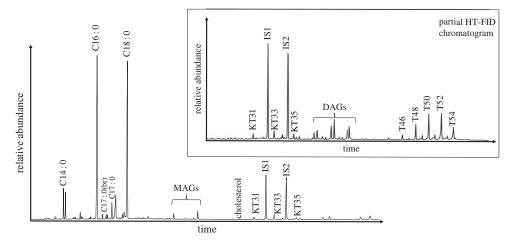
IonOS software was used to compute the  ${}^{13}C/{}^{12}C$  ratio of the peaks in the extracts. The  ${}^{13}C/{}^{12}C$  ratio was calculated in comparison with a standard reference gas (CO<sub>2</sub>) of known isotopic composition. The delta C values were expressed as per mil (‰) relative to the internal standard V-PDB (Vienna Pee Dee Belemnite). An *n*-alkanoic acid ester standard of known isotopic composition (F8-3) was used to determine the precision and accuracy of the instrument, which needed to remain at less than 0.5‰ and less than 0.3‰, respectively. Values were corrected in relation to the method standard, a mixture of C<sub>16:0</sub> and C<sub>18:0</sub> FAs of known isotopic composition.

## 5. Results and discussion

Of the additional 114 samples analysed in this study, a total of 97 samples (85%) yielded appreciable lipids after acidic methylation (electronic supplementary material, S1) above the limit of reliable interpretation (5  $\mu$ g g<sup>-1</sup>; [33,34]). These results reflect the positive recovery of lipids from samples from Casale San Pietro and Palermo, where greater than 90% of samples yielded appreciable concentrations of lipids [2].

#### 5.1. Animal products

Lipid profiles characteristic of degraded animal fats were identified in the majority of all samples analysed. Profiles were dominated by palmitic ( $C_{16:0}$ ) and stearic acid ( $C_{18:0}$ ) in equal proportions. In many cases, branched and linear  $C_{15:0}$  and  $C_{17:0}$  fatty acids were present, which can be attributed to a ruminant origin, but can also be formed through other bacterial processes [35] (electronic supplementary material, S1). Cholesterol and its derivatives, the major sterol in animal tissues, was also observed in 97 of the total 248 samples. Although cholesterol was not identified alongside squalene (a common skin-lipid contaminant), its presence in archaeological ceramics must be treated



**Figure 2.** Total ion chromatogram (TIC) and partial HT FID chromatogram of TLE extract of sample MZ\_189 typical of ruminant adipose fat. Fatty acids  $C_{14:0}$ ,  $C_{16:0}$ ,  $C_{18:0}$  and branched (br) and unbranched  $C_{17}$ , cholesterol, ketones (KT), MAGs, DAGs and TAGs (T44–54) are shown alongside the internal standards alkane  $C_{34}$  (IS1) and  $C_{36}$  (IS2).

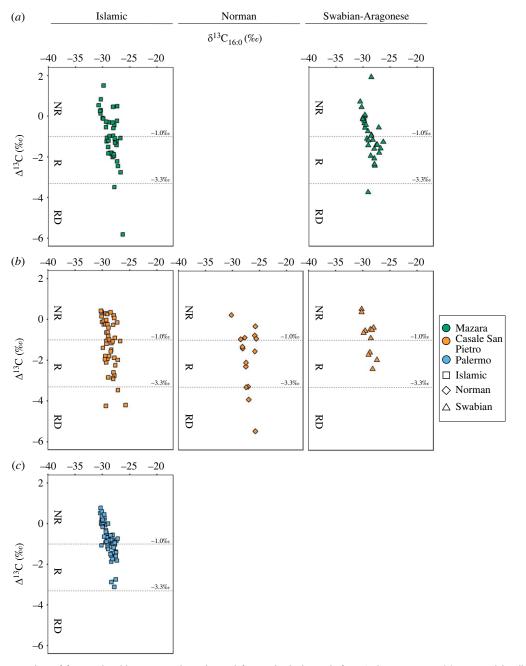
with caution as it can derive from handling contamination [36]. Nonetheless, the presence of *n*-ketones  $C_{31}$ ,  $C_{33}$  and  $C_{35}$  in a number of samples gives clear evidence for the heating of animal fats at temperatures above 300°C [37]. Furthermore, 64 of the samples prepared using conventional SE yielded intact TAGs (electronic supplementary material, S2). Figure 2 shows a typical lipid profile of ruminant adipose fat with TAGs containing between 46 and 54 acyl carbon atoms, with a clear predominance of  $T_{52}$  and  $T_{50}$  over  $T_{54}$  [11]. A broader range of TAGs ( $T_{42}$  to  $T_{54}$ ) distinctive of dairy fat origin [11] was observed in two Islamic samples from CLESP and at least two samples from MZ [2] (electronic supplementary material, S2).

#### 5.2. Compound-specific isotopic analysis

Identifying products based on TAG profiles alone can be limited due to the preferential loss of lower molecular weight components [11]. Therefore, to further understand the origin of these lipids, 218/248 of the samples were analysed by GC-C-IRMS to determine the stable carbon isotope value ( $\delta^{13}$ C) of the major fatty acids (C<sub>16:0</sub> and C<sub>18:0</sub>) [2]; figure 3; electronic supplementary material, S1). This analysis helped to distinguish between ruminant adipose, ruminant dairy (RD) fats and non-ruminant fats based on their  $\Delta^{13}$ C ( $\delta^{13}$ C<sub>18:0</sub> –  $\delta^{13}$ C<sub>16:0</sub>) values [11–13]. However, the addition of plant oils to animal fats and/or the sole use of plant products may also influence the  $\Delta^{13}$ C values and the interpretation of the values is generally complicated by mixing [2].

Nevertheless, most of the fatty acid  $\delta^{13}$ C values from both Islamic vessels and Swabian vessels from Mazara fall within the range of ruminant adipose (53% and 43%, respectively) and non-ruminant fats (45% and 48%, respectively) (figure 3*a*). Two samples from Islamic contexts and one sample from Swabian contexts at Mazara could be unambiguously attributed to dairy fats ( $\Delta^{13}$ C < -3.3‰). The contribution of dairy fats is also reflected in the broad TAG distribution of two of these samples (MZ\_81 and MZ\_227; electronic supplementary material, S2). The processing of ruminant adipose is supported by the faunal assemblage at MZ, where caprines dominate in both Islamic and Swabian contexts [19,39]. Cattle, on the other hand, are barely represented at the site, and the faunal assemblage mainly consists of adult and elderly individuals, indicating their use for secondary products such as milk production, manure and agricultural works [39,40].

Many of the  $\Delta^{13}$ C fatty acid values match the range of non-ruminant products, such as poultry or porcine fats or indeed plant oils, and distinguishing these with confidence is problematic. Especially, as none of the samples yielded TAG profiles indicative of porcine or poultry fats. The faunal remains from Mazara show that suid remains were scarce from Islamic contexts, supporting the assumption that pork was rarely consumed as it was prohibited by Islamic hadiths [39,41]. The incidence of suid remains from Mazara increases in the following Swabian and Aragonese phases, but there is no increase in the proportion of ceramics with non-ruminant fats [39,41]. It is possible that, despite religious restrictions, these populations might have consumed wild boar as evidenced in 12th/13th century contexts in Portugal [42]. However, recent works by Aniceti & Albarella [41] indicate that



oyalsocietypublishing.org/journal/rsos

R. Soc. Open Sci. 10: 221305

**Figure 3.** Plots of fatty acid stable isotope values obtained from individual vessels from Sicilian pottery at (*a*) Mazara del Vallo; (*b*) Casale San Pietro; (*c*) Palermo. Plot of  $\Delta^{13}$ C against  $\delta^{13}$ C <sub>16:0</sub>. Values less than -3.3% are typically associated with RD, values between -3.3% and -1.0% are associated with R (ruminant adipose) and above -1.0% can be considered as NR [38].

wild boar remains were scarce at these sites and there is little evidence to suggest that hunting of wild animals was a common practice here [41]. Poultry fats perhaps provide the most credible alternative. Certainly, the depleted  $\delta^{13}C_{16:0}$  values (approx. -30%) are within published values from domestic fowl [43]. Other matches include hare [44], but the latter is hardly represented in the Islamic and Swabian faunal assemblage at Mazara [39,40]. By comparing the two periods at MZ, overall, there is no statistical difference between the  $\Delta^{13}$ C values based on a Mann–Whitney U test (W = 633, *p*-value = 0.6763).

The  $\delta^{13}$ C values of Norman and Swabian samples from CLESP predominantly fall within the range of both ruminant and non-ruminant adipose fats (figure 3*b*). Previously published  $\delta^{13}$ C values from Islamic contexts from CLESP depict an equal distribution of samples falling within the range of ruminant and non-ruminant fats (46% and 48%, respectively) [2]. There is a slight increase in the percentage of samples that fall within the range of non-ruminant fats within the Norman period (34% ruminant

compared with 50% non-ruminant values) and again in the Swabian period (41% compared with 58%). However, there is no statistical difference between the distribution of  $\Delta^{13}$ C values across periods, (Kruskal–Wallis test,  $x^2(2) = 3.74$ , p = 0.15). Furthermore, three Sicilian pots from the Norman period fell within the range of dairy fats, reflecting continued processing of dairy products from the Islamic to Norman periods, whereas no samples from Swabian contexts could be unambiguously attributed to dairy fats.

In comparison with the  $\delta^{13}$ C values of samples from Islamic vessels from sites in Palermo, both Mazara and CLESP show a broader range of  $\Delta^{13}$ C values from all chronological periods (figure 3*c*). In Palermo, no samples could be confidently attributed to a dairy origin, marking a clear contrast to contemporary Islamic rural sites [2]. The presence of dairy products in both Islamic and Swabian vessels at the urban centre of Mazara sheds new light on the use of dairy products at urban sites.

#### 5.3. Absence of aquatic products

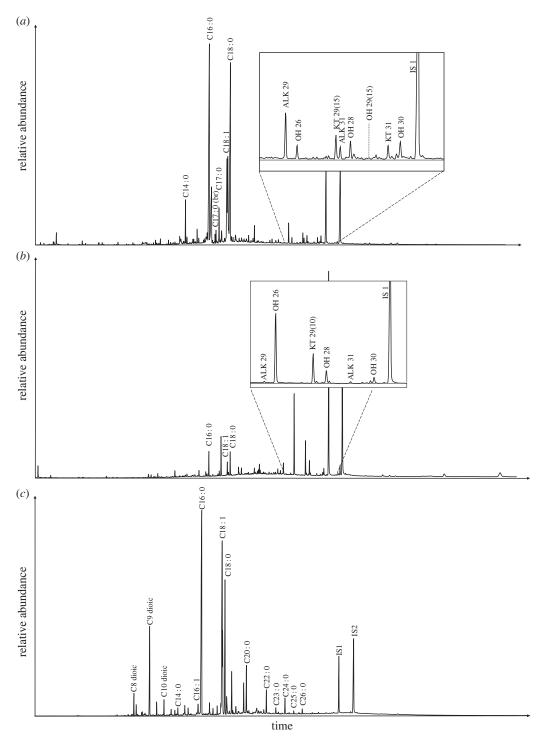
While a small number of samples produced relatively enriched  $\delta^{13}C_{16:0}$  fatty acid values (i.e. greater than 27‰) which could indicate the presence of marine products, the majority were more depleted in <sup>13</sup>C than would be expected for marine products. There was also no observable difference between inland (Casale San Pietro) and coastal locations (Palermo and Mazara del Vallo). An alternative approach is to identify lipid biomarkers for aquatic products, which are well defined [45]. Of these, suites of  $\omega$ -(*o*-alkyl phenyl) alkanoic acids (APAAs) with 20 and 22 carbon atoms (APAA C<sub>20</sub> and APAA C<sub>22</sub>), formed through the heating of mono- and poly-unsaturated fatty acids in aquatic oils, are perhaps the most diagnostic. However, these were completely absent in all the samples, despite the use of sensitive methods for their detection. Although the absence of these compounds does not rule out the presence of unheated aquatic oils, as might be expected in fermented fish condiments, it has been shown that APAAs are formed through relatively low-intensity heating and are often observed in cooking pots [46]. In addition, suites of APAAs with 16 and 18 carbon atoms, formed through the heating of terrestrial products (plant and animal), were identified, providing further evidence that many of the pots analysed had been heated (electronic supplementary material, S1).

#### 5.4. Plant products

The majority of samples analysed from all sites and periods revealed biomarkers and lipid profiles indicative of a plant contribution (n = 77) (electronic supplementary material, S1). The presence of plant sterols (n = 22) was frequently observed but does not offer more precise identification because of their ubiquity. Plant waxes were identified in several samples (n = 30) by a typical range of *n*-alkanes, *n*-alkanols and *n*-ketones [47,48]. In some cases, these could be attributed to a narrower range of taxa. Nonacosane-15-one and nonacosane-15-ol, in conjunction with a dominance of *n*-alkane C<sub>29</sub>, can be attributed to *Brassica* [49] and were identified in 20 samples from Islamic and Swabian periods at Mazara, eight samples from Islamic Palermo, but were not observed in any samples from CLESP. Hentriacontane-16-one (C<sub>31</sub> ketone) and *n*-hentriacontane (C<sub>31</sub> alkane) attributed to *Allium*, potentially leek [37,50–52], were observed in the same vessels that yielded *Brassica* biomarkers from Mazara (figure 4*a*). However, again, this was not observed in any samples from CLESP.

Furthermore, the ketone nonacosane-10-one previously observed in 10th-12th century ceramics from CLESP and attributed to the possible contribution of fennel (*Foeniculum vulgare*; [2,53] was identified in five further samples from Norman contexts from CLESP (figure 4b). Evidence of plant oil, indicated by the relatively high oleic to stearic acid ratio ( $C_{18:1}/C_{18:0} > 2$ ), in addition to a small amount of linoleic acid ( $C_{18:2}$ ; Copley *et al.* [56]; Romanus *et al.* [57]; figure 4*c*) was identified in one vessel from MZ, a jug with soot marks on the side of the vessel, and a further two 12th century samples from CLESP (electronic supplementary material, S1). Plant biomarkers in all sites and periods were often observed in samples that showed evidence of animal fats [2]. Although it is not possible to distinguish between mixing of commodities in a single cooking event and subsequent uses of different products [58], it is highly plausible based on historic accounts that both plants and animal products were mixed in a single recipe [59,60].

Additionally, all solvent extracts were run by GC-MS using a SIM mode to look for fragment ions of alkylresorcinols from cereals (wheat, barley or rye [10]), but these were not observed. However, as they are minor constituents and highly susceptible to degradation, the absence of alkylresorcinols cannot be used to exclude the use of cereals in these vessels [10,54,55].

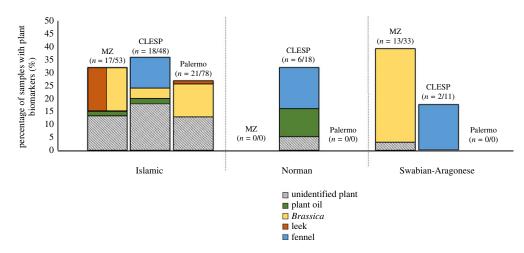


royalsocietypublishing.org/journal/rsos

R. Soc. Open Sci. 10: 221305

**Figure 4.** TIC of lipid extracts typical of plant contributions. (*a*) TIC of TLE from sample MZ\_14 showing the presence of  $C_{31}$  ketone (hentriacontane-16-one) that indicates the presumed presence of leek (*Allium porrum*) in the ceramic samples [37,50–52] and  $C_{29}(15)$  ketone that indicates the presumed presence of *Brassica* [49]. (*b*) TIC of TLE from sample CLESP\_194 showing the presence of  $C_{29}(10)$  ketone (nonacosane-10-one) that indicates the presumed presence of fennel (*Foeniculum vulgare*) [2,53]. (*c*) TIC of AE from sample CLESP\_89 indicating plant oil by a  $C_{18:1}/C_{18:0} > 2$  [54,55].

By comparing the presence of plant biomarkers from each of the sites and chronological periods (figure 5), some observations can be made. A wide variety of plant products are observed in the ceramics from each site in the Islamic period, but these varied from one site to another. This diversity seems to persist at CLESP, at least during the Norman period, then disappear during the Swabian period. Conversely, at Mazara, plant consumption seems to focus on brassicas during the Swabian



**Figure 5.** Percentage of ceramic samples from MZ, CLESP and Palermo with plant biomarkers. Unidentified plants are assigned by the presence of sitosterol, stigmasterol and/or specific *n*-alkane distributions. Plant oil is assigned by a  $C_{18:1}/C_{18:0} > 2$  [56,57].  $C_{29}(10)$  ketone (nonacosane-10-one) indicates the presumed presence of fennel (*Foeniculum vulgare*) [2,53].  $C_{29}(15)$  ketone indicates the presence of *Brassica* [49].  $C_{31}$  ketone (hentriacontane-16-one) indicates the presumed presence of leek (*Allium porrum*) [37,50–52]. Actual number of samples out of the total number of samples that yielded plant biomarkers is shown in brackets.

period. While this may indicate less diversity of vegetable products in ceramics as part of post-Islamic cuisines, the difficulties in identifying plant lipids in archaeological ceramics need to be considered, which is hindered by a lack of specific biomarkers and generally lower yields compared with animal products [61].

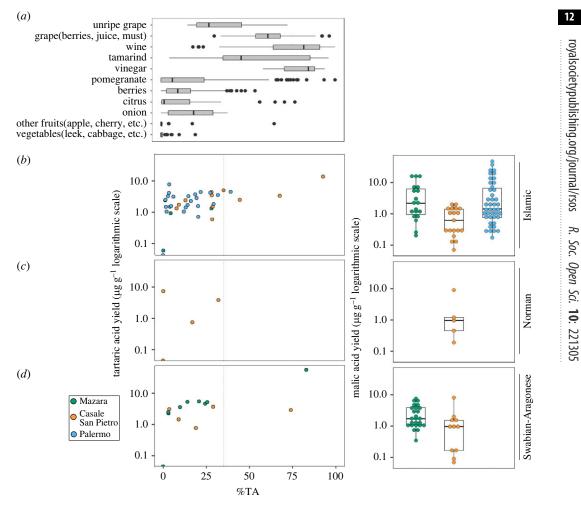
#### 5.5. Fruits and further evidence of plant products

Where possible, samples were also extracted using the acid butylation extraction method to investigate the distribution of small organic acids, such as fumaric, succinic, malic and tartaric acid, typically found in fruit products [15,16] (electronic supplementary material, S1). Malic acid and tartaric acid were identified in a number of samples in varying quantities (electronic supplementary material, S1). However, because they are both present in different fruits and plant products [2,14,15], it was important to consider the proportions of the acids individually and in relation to each other to better understand their origin [14] (figure 6). Drieu *et al.* report that the percentage contribution of tartaric acid (%TA) compared with malic acid should be greater than 35% in order to distinguish grapevine products (wine, grape juice and vinegar) from other fruit products (figure 6*a*) [14].

Using this criterion, grapevine products were identified in two ceramic samples; a cooking pot from CLESP and one cooking pot from Mazara, both from Swabian contexts indicating they were used to heat or store wine, or to flavour other foods, as previously suggested in medieval Italy [4,5]. Equally, the results could point to the use of other grapevine products such as vinegar, juices or syrups, which are indistinguishable from wine using this approach. The absence of grapevine markers in Islamic contexts from Mazara mirrors Islamic Palermo and contrasts with its higher occurrence in Islamic pots from the rural site of CLESP [2].

A number of samples yielded greater than  $1 \ \mu g g^{-1}$  of malic acid, which is one of the most abundant small acids present in a number of fruits such as plums, apples and peach [62], and therefore may indicate a fruit contribution, other than grapevine, in these vessels. However, it must be considered that malic acid is also present in a variety of other plants including brassicas and leeks and might simply strengthen our identification of these vegetables in the ceramics [63]. Samples that yielded concentrations greater than  $1 \ \mu g \ g^{-1}$  malic acid were more frequently recovered from the urban sites of Mazara and Palermo compared with the rural site of CLESP. These results taken together hint at the more frequent incorporation of fruits in cuisine in urban areas in comparison with rural areas, as suggested in previous research [2]. However, other sources of malic acid need also to be considered.

Importantly, the presence of fruit products in Norman and Swabian samples from CLESP and MZ highlight the continued use of these products in post-Islamic periods. Although it is not possible to



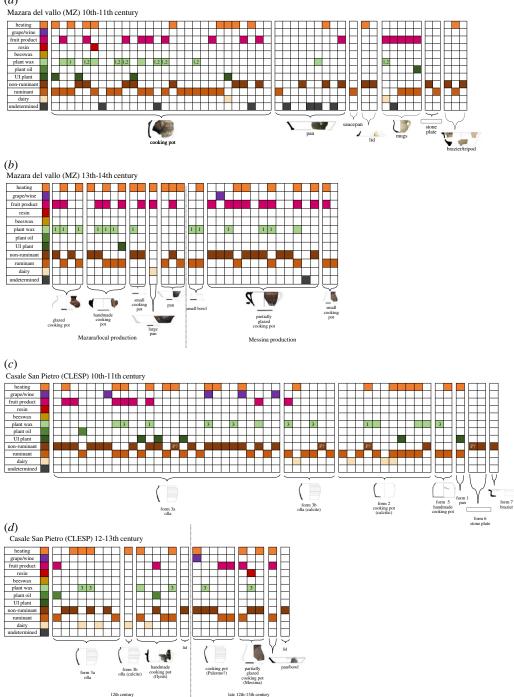
**Figure 6.** Tartaric yield plotted against %TA and malic acid yield of samples from Mazara, CLESP and Palermo. (*a*) Proportions of tartaric acid in various modern fruits and plant products; (*b*) %TA (tartaric acid/(tartaric + malic acid)) plotted against tartaric acid yield ( $\mu$ g g<sup>-1</sup>) for MZ, CLESP and Palermo across chronological periods and (*c*) Malic acid yield ( $\mu$ g g<sup>-1</sup>) for samples from Mazara del Vallo, Casale San Pietro and Palermo across chronological periods.

identify any variability in the species, these results reflect the archaeobotanical record where, at MZ at least, a continued variety of fruit remains have been identified in Swabian periods [64,65].

#### 5.6. Plant resins

Overall, plant resins were rarer in the post-Islamic pots from both CLESP and MZ compared with vessels from Islamic contexts [2]; electronic supplementary material, S1, data). The presence of methyl dehydroabietic acid, possibly derived from heated pine resin, was identified in one 13th century sample from CLESP [66,67]. One sample from Mazara (MZ\_28) yielded a series of terpenoids indicative of birch-bark tar [68,69], including betulin and lupenol degradation products (lupa 2,20(29)dien-28-ol and lupa 2,20(29)-diene). Birch-bark tar may have had a range of uses; repairing ceramics, as an adhesive, sealing and as surface decoration. Its presence here may also be attributed to the reuse of this cooking pot for the storage, production or transportation of birch-bark products [70-75]. This sample also yielded evidence of ruminant adipose fats (figure 7a) (electronic supplementary material, S3). Fatty products have been shown to modify the consistency or properties of birch-bark tar (e.g. fluidity, mechanical resistance of dry tar etc.) [70–75]. This is the first evidence reported of birch-bark tar used in early medieval contexts outside of Britain and contrasts with the notion that there was a shift from birch tar to pine resin at the beginning of the Roman period [76]. Previously, the most recent attestation of birch pitch in Sicily dates back to the Bronze Age [77]. However, it must be noted that this evidence is limited to only one vessel and without further comparative ORA studies in this area it is not possible to suggest the persistent use of birch-bark tar at this time.

*(a)* 



**Figure 7.** Summary figure of organic substances identified in pottery vessels of specific forms. (*a*) Mazara 10th-11th century ceramics, (*b*) Mazara 13th-14th century ceramics, (*c*) CLESP 10th-11th century ceramics and (*d*) CLESP 12th-13th century ceramics. Identification criteria of different commodities (RD, ruminant adipose, non-ruminant, unidentified (UI) plant, plant oils, plant wax, beeswax, resin (pine/birch-bark), fruit products and grape products) are outlined in the text. Specific taxonomy of plant waxes is indicated: *Brassica* (1), leek (2) and presumed fennel (3).

#### 5.7. Comparison of vessel use between sites and periods

At all three sites, *ollae* and cooking pots, of all fabrics and forms in all chronological periods (Islamic, Norman, Swabian and Aragonese), frequently show evidence of mixing of animal products, plant products and fruits (figure 7). Alongside molecular markers of heating it is possible to suggest these were general cooking wares, perhaps used to make stews or pottages. As previously suggested, these

13

uses are reflective of Islamic-Arabic cuisines that often involve meat as a base, complemented by vegetables and fruits [2]. Thus, these results indicate a continued use of these general cooking wares in post-Islamic Sicily. It should be noted that it is not possible to confirm whether these mixtures are processed together as part of a single recipe/cooking event or whether this represents the build-up of residues over time over multiple cooking events [58]. Interestingly, despite the introduction of glazed wares in the Swabian period, mostly imported from the east of the island from Messina [26], there does not appear to be a distinct difference in the ways the pots were used. It seems these were simply stylistic changes as opposed to functional changes.

Interestingly, flatter, more open vessel samples from all sites and chronological periods, such as the stone plates and pans, show less mixing and seem to be predominantly used for processing animal products, as only a small number of these types yielded evidence of fruit or plant products. Perhaps, then, these were used for frying meat on its own. Interestingly, one pan sample from Islamic contexts at Mazara and one from Swabian contexts yielded evidence of dairy products, which could have been butter or ghee. The use of dairy in pans contrasts to CLESP, where such products were solely processed in closed forms such as *ollae* and cooking pots (figure 7; [2]).

The braziers from Mazara show evidence of animal fats (figure 7*a*), which probably reflects the dripping of fats and oils when meat was being prepared in a vessel placed above [25]. This is similarly observed in Islamic samples from CLESP and Palermo [2]. Of note, a selection of jugs from Mazara showed evidence of animal fats, plants and fruit products together in the same vessel and may have been used for serving small individual dishes or sauces, and were probably placed directly on the fire resulting in distinctive soot marks observed on many [25]. One 13th century jug from MZ yielded clear evidence of dairy products alongside fruit and plant products, which could reflect a dairy-based sauce or milk that was prepared and flavoured with other products. These results show that the containers had a more complex use than the milk jug hypothesis formulated for North African and Iberian Islamic contexts [78]. A mixture of plant, fruit and potentially milk products has also been observed in 13th century jugs from Piombino, central Italy [4].

In both Islamic and Norman ceramics from CLESP, the majority of pots that contain dairy, sometimes heated, show no evidence of other organic residues and are only found in ollae and cooking pots. This suggests that dairy was probably being processed on its own, possibly into cheese, yoghurt or butter in these ceramics as part of the rural economy, as previously observed in vessels from Islamic contexts at CLESP, and supports evidence from the faunal assemblage that a mixed economy prevails at the rural site whereby caprines where readily used for both their meat and milk [2,39]. However, overall evidence for dairy processing in these ceramics is not as frequent as might be expected at this site, and it highly possible that dairy processing took place in other non-surviving containers (i.e. wooden barrels). Interestingly, ceramics with evidence of dairy from Mazara also show evidence of other organic material, such as plant products and fruit products (figure 7). This may represent the multiple uses of these ceramic vessels for different products, but also lends to the idea that these ceramics were being used for recipes containing dairy, and not solely for the processing of dairy products, as observed at CLESP. Furthermore, dairy products at Mazara were present in pans and a jug, but not in ollae and cooking pots. The presence of dairy products in ceramic samples from Mazara contrasts with the complete absence of dairy in ceramic samples from the urban sites of Palermo [2]. However, this evidence does indicate that the differential use of dairy products between urban and rural sites remains distinct and is aligned with previous studies which observe similar differences at urban and rural sites in medieval England [79,80].

### 6. Conclusion

This study has investigated changes in culinary practices across the transition from Islamic political control to post-Islamic regimes of the Norman, Swabian and Aragonese periods in Sicily. Overall, there is no evidence of systematic change in the types of foods prepared in pots over this period, despite variability both within and between sites. There is no increase in dairy or reduction in fruit products in the post-Islamic pots as might have been expected if a pastoral economy was reimposed. It is reasonable to assume that Islamic recipes and culinary practices continued following the fall of the Islamic regime and through the late Middle Ages. The continuity in culinary practices supports new dating evidence that shows a persistence of Islamic burial practices in Sicily until at least the 13th century [24]. This also lends substance to the idea that the incoming Normans flourished and profited from their predecessors, and without doubt that they benefited from the agricultural systems,

resources and recipes introduced by the Arabs. Thus, highlighting both the continuation of people, ideas and culinary practices as well as the adoption of these habits from incoming people.

However, differences were observed between town and country: for example, the use of dairy products in rural Castronovo as compared with the urban site of Mazara (partial use in recipes) and Palermo (no dairy detected). Other differences were noted in the general use of different wares such as greater mixing of products in closed forms such as *ollae* and cooking pots from all sites and chronological periods in comparison with more restrictive uses of open forms such as pans and stone plates. Only a slight decrease in the variety of plant products processed in ceramic vessels from later periods compared with those from Islamic contexts hints at a change in cuisine.

The application of a multi-faceted organic residue approach to a large number of ceramics was essential here to identify a wide range of products and begin to unravel complex mixtures in the domestic cooking pots. Even so, substantial mixing of animal, plant and fruit products producing a complex palimpsest, potentially formed over many years, hinders and limits our interpretation. It is also important to note that organic residue analyses do not allow for very detailed taxonomic identification, and more nuanced changes may have occurred in the types of ruminants or fruits exploited for example but are undetected. Nevertheless, this study has highlighted the potential of ORA in determining culinary practice in societies subject to changing social and religious pressures. Future refinement of the technique and its broader application promises greater historical insights.

**Data accessibility.** Additional information pertaining to this article can be found in the electronic supplementary material [81], and all acid extraction GC-MS files can be found in the Dryad Digital Repository: https://doi.org/10.5061/dryad.w3r2280vw [82].

Authors' contributions. J.L.: conceptualization, data curation, formal analysis, investigation, methodology, resources, validation, visualization, writing—original draft and writing—review and editing; L.D.: conceptualization, data curation, formal analysis, investigation, methodology, supervision, validation, visualization, writing—original draft and writing—review and editing; A.M.: data curation, formal analysis, investigation, resources, validation and writing—review and editing; V.A.: resources, validation and writing—review and editing; M.P.: validation and writing—review and editing; M.P.: validation and writing—review and editing; H.T.: data curation, formal analysis and software; A.M.: funding acquisition, investigation, supervision, validation and writing—review and editing; M.O.H.C.: funding acquisition, supervision, validation and writing—original draft; O.E.C.: supervision, validation, visualization, visualization, visualization, visualization, visualization, visualization, visualization, supervision, validation and writing—original draft; O.E.C.: supervision, validation, visualization, visualization, visualization, visualization, visualization, visualization, writing—original draft and writing—review and editing.

All authors gave final approval for publication and agreed to be held accountable for the work performed therein. **Conflict of interest declaration.** We declare we have no competing interests.

**Funding.** This research was funded by the European Research Council (ERC) and is part of the ERC Advanced Grant SICTRANSIT (The Archaeology of Regime Change: Sicily in Transition, ERC-ADG-2015 No 693600).

**Acknowledgements.** We would like to thank Rebecca Stacey and Aleks McClain for their insightful comments on this manuscript. We would like to thank the Sorprintendenza for giving access to these ceramic materials for analysis. All necessary permits were obtained for the described study from the Sorprintendenza dei Beni culturali e ambientali di Palermo, which complied with all relevant regulations. We are grateful to the two reviewers whose insightful comments contributed to the improvement of this article.

## References

- Carver MOH, Fiorentino G, Molinari A. 2019 Sicily in transition: public trends and private lives through four regimes. In *Sicily heritage of the world* (eds D Booms, P Higgs), p. 119. London, UK: British Museum Publications.
- Lundy J et al. 2021 New insights into early medieval Islamic cuisine: organic residue analysis of pottery from rural and urban Sicily. *PLoS ONE* 16, e0252225. (doi:10.1371/journal. pone.0252225)
- Giorgi G, Salvini L, Pecci A. 2010 The meals in a Tuscan building yard during the Middle Age: characterization of organic residues in ceramic potsherds. *J. Archaeol. Sci.* 37, 1453–1457. (doi:10.1016/j.jas.2 010.01.005)
- Salvini L, Pecci A, Giorgi G. 2008 Cooking activities during the Middle Ages: organic residues in ceramic vessels from the Sant'Antimo Church (Piombino–Central Italy). J. Mass Spectrom. 43, 108–115. (doi:10.1002/ jms.1283)
- Buonincontri MP, Pecci A, Di Pasquale G, Ricci P, Lubritto C. 2017 Multiproxy approach to the study of Medieval food habits in Tuscany (central Italy). Archaeol. Anthropol. Sci. 9, 653–671. (doi:10.1007/s12520-016-0428-7)
- Pecci A, Degl'Innocenti E, Giorgi G, Ontiveros MÁC, Cantini F, Potrony ES, Alós C, Miriello D. 2016 Organic residue analysis of experimental, medieval, and post-medieval glazed ceramics.

Archaeol. Anthropol. Sci. 8, 879–890. (doi:10. 1007/s12520-015-0262-3)

- Pecci A, Grassi-Munibe F. 2016 Preliminary study of food residues and cooking practices in the Medieval Hospital of Santa Maria della Scala in Siena (Central Italy). *Munibe Antropol.-Arkeol.* 67, 185–197. (doi:10.21630/maa.2016.67.08)
- Craig-Atkins E, Jervis B, Cramp L, Hammann S, Nederbragt AJ, Nicholson E, Taylor AR, Whelton H, Madgwick R. 2020 Correction: the dietary impact of the Norman Conquest: a multiproxy archaeological investigation of Oxford, UK. *PLoS ONE* 15, e0239640. (doi:10.1371/journal.pone. 0239640)
- 9. Hansel FA, Copley MS, Madureira LAS, Evershed RP. 2004 Thermally produced  $\omega\text{-}(o\text{-}$

royalsocietypublishing.org/journal/rsos R. Soc. Open Sci. 10: 221305

16

alkylphenyl)alkanoic acids provide evidence for the processing of marine products in archaeological pottery vessels. *Tetrahedron Lett.* **45**, 2999–3002. (doi:10.1016/j.tetlet.2004. 01.111)

- Hammann S, Cramp LJE. 2018 Towards the detection of dietary cereal processing through absorbed lipid biomarkers in archaeological pottery. J. Archaeol. Sci. 93, 74–81. (doi:10. 1016/j.jas.2018.02.017)
- Dudd SN, Evershed RP. 1998 Direct demonstration of milk as an element of archaeological economies. *Science* 282, 1478–1481. (doi:10.1126/science.282. 5393.1478)
- Copley MS, Berstan R, Dudd SN, Aillaud S, Mukherjee AJ, Straker V, Payne S, Evershed RP. 2005 Processing of milk products in pottery vessels through British prehistory. *Antiquity* **79**, 895–908. (doi:10.1017/ S0003598X00115029)
- Craig OE *et al.* 2011 Ancient lipids reveal continuity in culinary practices across the transition to agriculture in Northern Europe. *Proc. Natl Acad. Sci. USA* **108**, 17 910–17 915. (doi:10.1073/pnas.1107202108)
- Drieu L *et al.* 2021 Chemical evidence for the persistence of wine production and trade in Early Medieval Islamic Sicily. *Proc. Natl Acad. Sci. USA* **118**, e2017983118. (doi:10.1073/pnas. 2017983118)
- Drieu L et al. 2020 Is it possible to identify ancient wine production using biomolecular approaches? Sci. Technol. Archaeol. Res. 6, 16–29. (doi:10.1080/20548923.2020.1738728)
- Garnier N, Valamoti SM. 2016 Prehistoric winemaking at Dikili Tash (Northern Greece): integrating residue analysis and archaeobotany. J. Archaeol. Sci. 74, 195–206. (doi:10.1016/j.jas. 2016.03.003)
- Molinari A. 2019 Sicily from late antiquity to Early Middle Ages: resilience and disruption. In Change and resilience: the occupation of Mediterranean islands in late antiquity (eds MÁC Ontiveros, CM Florit), p. 87. Oxford, UK: Oxbow books.
- Watson AM. 1974 The arab agricultural revolution and its diffusion, 700–1100. J. Econ. Hist. 34, 8–35.
- Aniceti V, Albarella U. 2022 The role of sheep husbandry during the Arab agricultural revolution in medieval Sicily (7th-14th c. AD). J. Archaeol. Sci. Rep. 44, 103529. (doi:10.1016/j. jasrep.2022.103529)
- Molinari A. 2021 Sicily. In *The Oxford handbook* of islamic archaeology (eds BJ Walker, T Insoll, C Fenwick), pp. 335–354. Oxford, UK: Oxford University Press.
- Molinari A, Meo A. 2021 Mazara/Māzar: nel ventre della città medievale (secoli VII-XV). Edizione critica degli scavi (1997) In via Tenente Gaspare Romano. Firenze, Italy: All'Insegna del Giglio: Biblioteca di Archeologia Medievale.
- 22. Meo A. 2021 Non Ha Pari Né Simile, Se Si Guardi Alla Magnificenza Del Vivere». I Consumi Ceramici Di Mazara in Età Islamica (X- XI Secolo). In Mazara/Māzar: nel ventre della città medievale (secoli VII-XV). Edizione critica degli scavi (1997) in via Tenente Gaspare Romano

(eds A Molinari, A Meo), Firenze, Italy: All-Insegna del Giglio. Biblioteca di Archeologia Medievale.

- Hamilton D. 2021 Radiocarbon Dating. In Mazara/Māzar: nel ventre della città medievale (secoli VII-XV). Edizione critica degli scavi (1997) in via Tenente Gaspare Romano (ed. A Molinari), Firenze, Italy: All-Insegna del Giglio: Biblioteca di Archeologia Medievale.
- Carver MOH *et al.* 2019 Sicily in transition: new research on early medieval Sicily, 2017–2018. *FASTI ONLINE Documents and Research* 437, 1–34.
- Meo A, Orecchioni P. 2020 I consumi di ceramica invetriata da mensa a Mazara tra X e XIV secolo. Nuovi dati dallo scavo di via Tenente Gaspare Romano. Arch. stor. Sicil. orient 1, 7–16. (doi:10.3280/ASS02020-001001)
- 26. Paola O. 2021 Non invidio a Dio il paradiso perché son ben soddisfatto di vivere in Sicilia'. I consumi ceramici di Mazara nel basso Medioevo tra Sicilia citra Salsum e Mediterraneo. In Mazara/Māzar: nel ventre della città medievale (secoli VII-XV). Edizione critica degli scavi (1997) in via Tenente Gaspare Romano (ed. A Molinari), pp. 337–433. Firenze, Italy: All'Insegna del Giglio: Biblioteca di Archeologia Medievale.
- Carver M et al. 2017 Sicily in transition. J. Fasti Online 1–18. See https://www.fastionline.org/ docs/FOLDER-it-2018-412.pdf.
- Carver MOH, Molinari A. 2016 Sicily in transition research project: investigations at Castronovo di Sicilia. Results and Prospects 2015. Fasti On Line Documents Res. 1–12. See https://pure. york.ac.uk/portal/en/publications/sicily-intransition-research-project-investigationsat-castronov.
- Arcifa L, Bagnera A. 2014 Islamizzazione e cultura materiale a Palermo: una riconsiderazione dei contesti ceramici di Castello-San Pietro. In *Les dynamiques de l'islamisation en Méditerranée centrale et en Sicile: nouvelles propositions et découvertes récentes* (eds A Nef, F Ardizzone), pp. 165–190. Rome, Italy: Collection de L'École française de Rome.
- Ardizzone F, Pezzini E, Sacco V. 2014 Lo scavo della chiesa di Santa Maria degli Angeli alla Gancia: indicatori archeologici della prima età islamica a Palermo. In *Les dynamiques de* l'islamisation en Méditerranée centrale et en Sicile: nouvelles propositions et découvertes récentes (eds A Nef, F Ardizzone), pp. 197–224. Rome, Italy: Collection de L'École française de Rome.
- 31. Sacco V. 2014 L'islamizzazione a Palermo attraverso due contesti di palazzo Bonagia (scavi di Stefano). In Les dynamiques de l'islamisation en Méditerranée centrale et en Sicile: nouvelles propositions et découvertes récentes (eds A Nef, F Ardizzone), pp. 225–231. Rome, Italy: Collection de L'École française de Rome.
- Correa-Ascencio M, Evershed RP. 2014 High throughput screening of organic residues in archaeological potsherds using direct acidified methanol extraction. *Anal. Methods* 6, 1330–1340. (doi:10.1039/C3AY41678J)
- Evershed RP. 2008 Organic residue analysis in archaeology: the archaeological biomarker

revolution. Archaeometry **50**, 895–924. (doi:10. 1111/j.1475-4754.2008.00446.x)

- Evershed RP, Dudd SN, Charters S, Mottram H, Stott AW, Raven A, van Bergen PF, Bland HA. 1999 Lipids as carriers of anthropogenic signals from prehistory. *Phil. Trans. R. Soc. Lond. B* 354, 19–31. (doi:10.1098/rstb.1999.0357)
- Christie WW. 1978 The composition, structure and function of lipids in the tissues of ruminant animals. *Prog. Lipid Res.* 17, 111–205. (doi:10. 1016/0079-6832(78)90007-1)
- Whelton HL, Hammann S, Cramp LJE, Dunne J, Roffet-Salque M, Evershed RP. 2021 A call for caution in the analysis of lipids and other small biomolecules from archaeological contexts. J. Archaeol. Sci. 132, 105397. (doi:10.1016/j.jas. 2021.105397)
- Raven AM, van Bergen PF, Stott AW, Dudd SN, Evershed RP. 1997 Formation of long-chain ketones in archaeological pottery vessels by pyrolysis of acyl lipids. *J. Anal. Appl. Pyrolysis* 40–41, 267–285. (doi:10.1016/S0165-2370(97)00036-3)
- Craig OE, Allen RB, Thompson A, Stevens RE, Steele VJ, Heron C. 2012 Distinguishing wild ruminant lipids by gas chromatography/ combustion/isotope ratio mass spectrometry. *Rapid Commun. Mass Spectrom.* 26, 2359–2364. (doi:10.1002/rcm.6349)
- Aniceti V. 2020 Animals and their roles in the medieval society of Sicily: from Byzantine to Arabs and from Arabs to Norman/Swabians. PhD thesis, The University of Sheffield, Sheffield, UK.
- 40. Aniceti V. 2021 Le risorse animali nella dieta e nella vita degli abitanti di Via Romano (Mazara): tra religione ed incremento produttivo. In Mazara/Māzar: nel ventre della città medievale (secoli VII-XV) Edizione critica degli scavi (1997) In via Tenente Gaspare Romano (eds A Meo, A Molinari), pp. 533–557. Firenze, Italy: All'Insegna del Giglio: Biblioteca di Archeologia Medievale.
- Aniceti V, Albarella U. 2022 Who's eating pork? Investigating pig breeding and consumption in Byzantine, Islamic and Norman/Aragonese Sicily (7th-14th c. AD). J. Archaeol. Sci. Rep. 41, 103299. (doi:10.1016/j. jasrep.2021.103299)
- Davis S, Gonçalves M J, Gabriel S. 2010 Animal remains from a Moslem period (12th/13th century AD) lixeira (garbage dump) in Silves, Algarve, Portugal. *Revista portuguesa de Arqueologia* 11, 183–258.
- Colonese AC *et al.* 2017 The identification of poultry processing in archaeological ceramic vessels using in-situ isotope references for organic residue analysis. *J. Archaeol. Sci.* 78, 179–192. (doi:10.1016/j.jas.2016.12.006)
- Drieu L, Lucquin A, Cassard L, Sorin S, Craig OE, Binder D, Regert M. 2021 A Neolithic without dairy? Chemical evidence from the content of ceramics from the Pendimoun rock-shelter (Castellar, France, 5750–5150 BCE). J. Archaeol. Sci. Rep. 35, 102682. (doi:10.1016/j.jasrep.2020. 102682)
- Cramp L, Evershed RP. 2014 Reconstructing aquatic resource exploitation in human prehistory using lipid biomarkers and stable isotopes. In *Treatise on geochemistry (second*)

edition) (ed. HDHK Turekian), pp. 319–339. Oxford, UK: Elsevier.

- Bondetti M, Scott E, Courel B, Lucquin A, Shoda S, Lundy J, Labra-Odde C, Drieu L, Craig OE. 2021 Investigating the formation and diagnostic value of ω-(o-alkylphenyl)alkanoic acids in ancient pottery. *Archaeometry* 63, 594–608. (doi:10.1111/arcm.12631)
- Eglinton G, Hamilton RJ. 1967 Leaf epicuticular waxes. *Science* **156**, 1322–1335. (doi:10.1126/ science.156.3780.1322)
- Ribechini E, Modugno F, Colombini MP, Evershed RP. 2008 Gas chromatographic and mass spectrometric investigations of organic residues from Roman glass unguentaria. *J. Chromatogr. A* **1183**, 158–169. (doi:10.1016/ j.chroma.2007.12.090)
- Charters S, Evershed RP, Quye A, Blinkhorn PW, Reeves V. 1997 Simulation experiments for determining the use of ancient pottery vessels: the behaviour of epicuticular leaf wax during boiling of a leafy vegetable. *J. Archaeol. Sci.* 24, 1–7. (doi:10.1006/jasc.1995.0091)
- Evershed RP, Heron C, Charters S, Goad LJ.1992. Chemical analysis of organic residues in ancient pottery: methodological guidelines and applications.. In Organic residues in Archaeology: their identification and Analysis (eds White R, Page H), pp. 11–12. London, UK: United Kingdom Institute for Conservation of Historic & Artistic Works.
- Evershed RP, Stott AW, Raven A, Dudd SN, Charters S, Leyden A. 1995 Formation of long-chain ketones in ancient pottery vessels by pyrolysis of acyl lipids. *Tetrahedron Lett.* 36, 8875–8878. (doi:10.1016/ 0040-4039(95)01844-8)
- Rhee Y, Hlousek-Radojcic A, Ponsamuel J, Liu D, Post-Beittenmiller D. 1998 Epicuticular wax accumulation and fatty acid elongation activities are induced during leaf development of leeks. *Plant Physiol.* **116**, 901–911. (doi:10.1104/pp. 116.3.901)
- Muckensturm B, Foechterlen D, Reduron JP, Danton P, Hildenbrand M. 1997 Phytochemical and chemotaxonomic studies of *Foeniculum vulgare. Biochem. Syst. Ecol.* 25, 353–358. (doi:10.1016/S0305-1978(96)00106-8)
- Ross AB, Shepherd MJ, Schüpphaus M, Sinclair V, Alfaro B, Kamal-Eldin A, Aman P. 2003 Alkylresorcinols in cereals and cereal products. *J. Agric. Food Chem.* **51**, 4111–4118. (doi:10. 1021/jf0340456)
- Colonese AC *et al.* 2017 New criteria for the molecular identification of cereal grains associated with archaeological artefacts. *Sci. Rep.* 7, 6633. (doi:10.1038/s41598-017-06390-x)
- Copley MS, Bland HA, Rose P, Horton M, Evershed RP. 2005 Gas chromatographic, mass spectrometric and stable carbon isotopic investigations of organic residues of plant oils and animal fats employed as illuminants in archaeological lamps from Egypt. *Analyst* 130, 860–871. (doi:10.1039/B500403A)
- Romanus K, Baeten J, Poblome J, Accardo S, Degryse P, Jacobs P, De Vos D, Waelkens M. 2009 Wine and olive oil permeation in pitched

and non-pitched ceramics: relation with results from archaeological amphorae from Sagalassos, Turkey. J. Archaeol. Sci. **36**, 900–909. (doi:10. 1016/j.jas.2008.11.024)

- Miller MJ *et al.* 2020 Interpreting ancient food practices: stable isotope and molecular analyses of visible and absorbed residues from a yearlong cooking experiment. *Sci. Rep.* **10**, 13704. (doi:10.1038/s41598-020-70109-8)
- Lewicka P. 2011 Food and foodways of medieval cairenes: aspects of life in an islamic metropolis of the eastern Mediterranean. Leiden, Germany: Brill.
- Peterson T. 1980 The Arabn influence on Western European cooking. J. Mediev. Hist. 6, 317–340. (doi:10.1016/0304-4181(80)90005-6)
- Evershed RP. 2008 Experimental approaches to the interpretation of absorbed organic residues in archaeological ceramics. *World Archaeol.* 40, 26–47. (doi:10.1080/00438240801889373)
- Walker RP, Famiani F. 2018 Organic acids in fruits: metabolism, functions and contents. *Hortic. Rev.* 45, 371–430. (doi:10.1002/ 9781119431077)
- Ruhl I, Herrmann K. 1985 Organic acids in vegetables. I. Brassica, leaf and bulb vegetables as well as carrots and celery. *Zeitschrift fur Lebensmittel-Untersuchung und-Forschung* 180, 215–220. (doi:10.1007/bf01027268)
- 64. Fiorentino G, Porta M, Primavera M, Sellitto A. 2021 Mazara tra innovazione e continuità: il contributo dell'archeobotanica alla ricostruzione dei paesaggi, dei sistemi agricoli e delle abitudini alimentari tra Fase Bizantina ed Età Moderna. In Mazara/Māzar: nel ventre della città medievale (secoli VII-XV) (eds A Meo, A Molinari), pp. 567–595. Firenze, Italy: All'Insegna del Giglio.
- Primavera M. 2018 Introduzione di nuove piante e innovazioni agromiche nella Sicilia medievale: il contributo dell'archeobotanica alla rivoluzione agricola araba di Andrew Watson. In Archeologia medievale, XLV, 2018 (eds A Molinari, S Gelichi), pp. 439–444. Sesto Fiorentino, Italy: All'Insegna del Giglio.
- Mills JS, White R. 1989 The identity of the resins from the Late Bronze Age shipwreck at Ulu Burur (Kas). Archaeometry **31**, 37–44. (doi:10.1111/j.1475-4754.1989.tb01054.x)
- Hjulström B, Isaksson S, Hennius A. 2006 Organic geochemical evidence for pine tar production in Middle Eastern Sweden During the Roman Iron Age. J. Archaeol. Sci. 33, 283–294. (doi:10.1016/j.jas.2005.06.017)
- Regert M, Delacotte JM, Menu M, Pétrequin P, Rolando C. 1998 Identification of Neolithic hafting adhesives from two lake dwellings at Chalain (Jura, France). Anc. Biomol. 2, 81–96.
- Regert M. 2004 Investigating the history of prehistoric glues by gas chromatography-mass spectrometry. J. Sep. Sci. 27, 244–254. (doi:10. 1002/jssc.200301608)
- Urem-Kotsou D, Stern B, Heron C, Kotsakis K. 2002 Birch-bark tar at Neolithic Makriyalos, Greece. Antiquity 76, 962–967. (doi:10.1017/ S0003598X00091766)

- Charters S, Evershed RP, Goad LJ, Heron C, Blinkhorn P. 1993 Identification of an adhesive used to repair a Roman jar. *Archaeometry* 35, 91–101. (doi:10.1111/j.1475-4754.1993. tb01025.x)
- Morandi LF, Porta SN, Ribechini E. 2018 Evidence for birch bark tar use as an adhesive and decorative element in Early Iron Age Central Italy: technological and socio-economic implications. Archaeometry 60, 1077–1087.
- Stacey RJ, Dunne J, Brunning S, Devièse T, Mortimer R, Ladd S, Parfitt K, Evershed R, Bull I. 2020 Birch bark tar in early Medieval England – continuity of tradition or technological revival? *J. Archaeol. Sci. Rep.* 29, 102118. (doi:10.1016/j. jasrep.2019.102118)
- Rageot M *et al.* 2019 Birch bark tar production: experimental and biomolecular approaches to the study of a common and widely used prehistoric adhesive. *J. Archaeol. Method Theory* 26, 276–312. (doi:10.1007/s10816-018-9372-4)
- Robson HK, Skipitytě R, Piličiauskieně G, Lucquin A, Heron C, Craig OE, Piličiauskas G. 2019 Diet, cuisine and consumption practices of the first farmers in the southeastern Baltic. *Archaeol. Anthropol. Sci.* **11**, 4011–4024. (doi:10.1007/s12520-019-00804-9)
- Heron C, Pollard AM.1988 The analysis of natural resinous materials from Roman amphoras. In Science and archaeology, Glasgow, 1987, British series 196 (eds EA Slater, JO Tate), pp. 429–446. Oxford, UK: British Archaeological Reports.
- Mentesana R, De Benedetto G, Fiorentino G. 2018 One pot's tale: reconstructing the movement of people, materials and knowledge in Early Bronze Age Sicily through the microhistory of a vessel. J. Archaeol. Sci. Rep. 19, 261–269. (doi:10.1016/j.jasrep. 2018.03.003)
- Rossiter J, Reynolds P, MacKinnon M. 2012 A Roman bath-house and a group of Early Islamic middens at Bir Ftouha, Carthage. *Archeologia Medievale* 39, 245–282.
- Dunne J, Chapman A, Blinkhorn P, Evershed RP. 2019 Reconciling organic residue analysis, faunal, archaeobotanical and historical records: diet and the medieval peasant at West Cotton, Raunds, Northamptonshire. J. Archaeol. Sci. 107, 58–70. (doi:10.1016/j.jas.2019.04.004)
- Craig-Atkins E, Jervis B, Cramp L, Hammann S, Nederbragt AJ, Nicholson E, Taylor AR, Whelton H, Madgwick R. 2020 The dietary impact of the Norman Conquest: a multiproxy archaeological investigation of Oxford, UK. *PLoS ONE* 15, e0235005. (doi:10.1371/journal.pone. 0235005)
- Lundy J *et al.* 2023 Cuisine in transition? Organic residue analysis of domestic containers from 9th-14th century. Figshare. (doi:10.6084/ m9.figshare.c.6442442)
- Lundy J *et al.* 2023 Data from: Cuisine in transition? Organic residue analysis of domestic containers from 9th-14th century Sicily. Dryad Digital Repository. (doi:10.5061/dryad. w3r2280vw)

17